John J. Heldrich Center for Workforce Development

Rutgers, The State University of New Jersey

Americans' Attitudes About Work, Employers and Government

Work Trends

Laid Off:

American Workers and Employers Assess a Volatile Labor Market

By K.A. Dixon, William M. Rodgers, III, Ph.D., and Carl E. Van Horn, Ph.D.

EMBARGOED FOR MEDIA RELEASE: April 22,2004, 12:01 AM ET

John J. Heldrich Center for Workforce Development

Rutgers, The State University of New Jersey

Americans' Attitudes About Work, Employers and Government

Work Trends

Laid Off:

American Workers and Employers Assess a Volatile Labor Market

By K.A. Dixon, William M. Rodgers, III, Ph.D., and Carl E. Van Horn, Ph.D.

Table of Contents

Background

Executive S	Summary	1
Section 1:	Workers, Employers, and Economic Issues: Judging the Health of the American Economy	5
Section 2:	Layoffs and the American Workplace	9
Section 3:	Losing One Job, Finding the Next	13
Section 4:	Losing One Job, Still Searching for Another	15
Section 5:	Employers and Layoffs	17
Section 6:	The Politics of Dislocated Workers and Their Employers	19
Conclusion		23
Appen	dix A: Methodology	25
Appen	dix B: Survey Results	27
	dix C: Comparison of Work Trends to the Current attion Survey Dislocated Worker Supplement	42

Background

The John J. Heldrich Center for Workforce Development at the Edward J. Bloustein School of Planning & Public Policy at Rutgers University was founded as a research and policy organization devoted to strengthening New Jersey's and the nation's workforce during a time of global economic change. The Heldrich Center researches and puts to work strategies that strengthen worker skills and their employability, strengthen the ability of companies to compete, create jobs where they are needed, and improve the quality and performance of the workforce development system.

Since 1998, the John J. Heldrich Center has experienced rapid growth, working with federal and state government partners, Fortune 100 companies, and major foundations. The Center embodies its slogan 'solutions at work' by teaming with partners and clients to translate cutting-edge research and analysis into practices and programs that companies, unions, schools, CBOs, and government officials use to strengthen their workforces, create jobs, and remain competitive. The Center's projects are grounded in a core set of organizational priorities: to confront the challenges of America's skills and education gap, to reemploy laid off workers, to ensure economic opportunity for all, to ensure high quality education and training for all students and job seekers, and to strengthen the management and effectiveness of government programs.

Since its inception, the Heldrich Center has sought to inform employers, union leaders, policymakers, community members, as well as media and academic communities, about the critical workforce and education issues that relate to today's global, knowledge-based economy.

The Center for Survey Research and Analysis (CSRA) is an outgrowth of the tremendous success of original survey research conducted under the aegis of the Roper Center/Institute for Social Inquiry. For twenty years, Roper Center/ISI has conducted high quality, high profile original research; this tradition is being continued and expanded. CSRA, a nonprofit, nonpartisan research and educational facility, is a leader in conducting important public opinion research.

CSRA staff have completed more than 350 survey projects for a wide variety of clients, providing the Center with extensive experience in surveying special populations, including studies of members of Congress, journalists, business owners and managers, parents, teenagers, college students, and university faculty. In addition to quantitative research, CSRA conducts in-depth qualitative research, including nationwide focus groups, one-on-one interviewing, and case studies.

The staff has worked with clients to develop strong secondary research programs in support of ongoing research in a variety of fields. Expert statisticians are available for additional analysis of original and secondary data. CSRA strictly adheres to the code of ethics published by the American Association of Public Opinion Research, which, among other things, requires them to fully divulge their research methods, treat all respondents with respect and honesty, and insure that results are not presented in a distorted or misleading manner. During the past three years, staff now affiliated with CSRA have conducted more than seventy national, regional, and local survey projects.

To better understand the public's attitudes about work, employers, and the government, and to improve workplace practices and policy, the Heldrich Center and CSRA produce the *Work Trends* survey on a regular basis. The survey polls the general public on critical workforce issues facing Americans and American businesses and promotes the survey's findings widely to the media and national constituencies.

Carl E. Van Horn, Ph.D., director of the Heldrich Center, and Kenneth Dautrich, Ph.D., director of CSRA, co-direct the series.

A Commitment to Assess and Improve Job Security and Connect the Jobless to Work

Laid Off: American Workers and Employers Assess a Volatile Labor Market continues to advance the goals of the Work Trends series, giving American workers a voice in current national economic policy debates and providing policymakers and employers with reliable insights into how families across the nation are judging and acting upon the realities of work and the workplace. It includes also the opinions of America's employers, whose view of the labor market and economy often is markedly different than that of its workers.

This survey adds depth to the Heldrich Center's research agenda that is based on the Center's commitment to improve academic and public understanding of the costs and benefits generated by worker dislocation as employers restructure their workforces, suggesting a stronger role for public policy at both the federal, state, and local levels of government.

The results provide an in-depth look at the experiences of laid off workers and the services they may or may not receive from their former employers and from government agencies. The survey's intent is to help policymakers and employers better understand the contemporary experience of laid off workers and to provide benchmarks that can be used to improve the effectiveness of private sector and government responses.

Last June, Rutgers University Press published A Nation at Work: The Heldrich Guide to the American Workforce, a new book by Herbert A. Schaffner and Carl E. Van Horn that foregrounds the realities fundamentally reshaping the economy and job market since the 1980s-trends now affecting the lives of millions of American workers—such as a decline in job security, a dramatic increase in the premium on education and skills, the growth in the untapped potential of the working poor, and the growth of competitive pressures of global labor markets. The book collects the most striking evidence from the best research to depict the landscape of the modern labor market, while gathering leading journalism and analysis that portrays the representative stories and lives of American workers during the 1990s.

Our new Work Trends survey continues to outline and underscore the demographic and economic analysis of A Nation at Work with the human perceptions of everyday Americans but, most important, it is consistent with our findings from The Disposable Worker (Work Trends, July 2003).

Executive Summary

Work Trends Vol 7 No.1, Laid Off: American Workers And Employers Assess A Volatile Labor Market, is the fourteenth in the national survey series that polls American workers and employers about issues affecting their lives in the economy, the workforce, and the workplace, and how workers view the policy choices made by lawmakers and employers to address these concerns. With the publication of this report, the project's partners—the John J. Heldrich Center for Workforce Development and the Center for Survey Research and Analysis at the University of Connecticut—have completed more than 14,000 worker and employer interviews since 1998 on a variety of critical economic topics, as well as long term trends in job satisfaction, economic confidence, and workplace issues. This Work Trends report is based on both workers and employer interviews.

This new Work Trends was conducted with 1007 members of the U.S. workforce between February 5 and March 3, as well as 502 employers between February 20 and March 18. During this period, the economy showed signs of strengthening in certain areas, yet job growth lagged. In fact, it was not until August 2003 when the economy experienced three consecutive months of jobs growth. The current recovery is quite different from the 1990s recovery. During the 1990s recovery, job growth emerged in thirteen months; however, during the current recovery it took twenty-one months before job growth emerged, with this growth being tepid. Due to the lack of monthly job growth in excess of 150,000 (the minimum amount needed to accommodate natural growth in the labor force), the employmentpopulation ratio has fallen, even since the middle of last summer. Simply put, individuals left the labor force. In fact, because of the lack of job creation, the untapped pool (those who are unemployed, working part time for economic reasons, and out of the labor force but want a job) has risen from thirteen million at the peak of the boom to nearly eighteen million. The composition of the largest component of the untapped pooled has changed.

Unemployment lasting half a year or longer grew to 22.1% of all unemployed in 2003, up from 18.3% in 2002, and the highest rate since 1983; well educated and experienced workers are particularly affected by this trend.

The Bureau of Labor Statistics (BLS) March 2004 employment figures report the first sizeable increase in jobs during the current recovery. The growth was distributed across industries and the manufacturing sector did not continue to contract. The last time the economy experienced such a large one month increase was during Spring 2000. Clearly, this is great news for workers; however, upon deeper inspection of BLS's report, it may be wise to temper our enthusiasm. First, one month does not make a trend. Second, a significant portion of the new jobs may be part time in nature. Although not directly comparable to March's job creation figures from the employer survey, it is important to note that the household survey reported an increase in part time employment of 294,000 in March, with the main reason for part time employment being slack work or business conditions. Workers will not only need more than one month of robust growth to ease their concerns about the economy, but the growth must be in quality jobs.

Laid Off finds that nearly one-fifth (18%) of American workers were laid off from a full or part time job since 2001 (14% and 4%, respectively). The majority of these workers received no severance pay or employment services from their employer and had little or no notice of their impending job loss. Moreover, while 71% of workers who were laid off have found new employment, one in two are now earning less than before they were laid off. At the same time, employers have many different perceptions of lavoffs in their companies and how to best assist those workers who lose their job. Regardless of their perceptions of layoffs, both workers and employers give President Bush low marks in how well he is handling issues related to jobs and work.

Concern for economic issues continues to grow among workers, and the majority (66%) think now is a bad time to find a good job. In contrast, employers offer a more positive assessment of the economy:

- Among workers, 44% say that they are very concerned about the current unemployment rate, the highest level of concern since the Work Trends series began in 1998.
- More than half (51%) of all workers say they are very concerned about job security for those currently working, up from 42% in July 2003 and nearly twice (26%) the share of workers who said the same in January 2000.
- In contrast, only 29% of employers are very concerned about the current unemployment rate and one in three (34%) say they are very concerned about job security for those currently working. Notably, only 21% say they are very concerned about their own job security, and 48% say they are not at all concerned.

- Workers are more likely than employers to cite the number of people who are out of work as an important indicator of the economy's health (76% and 66%, respectively). In contrast, employers are more likely than workers to cite as important the interest rates banks charge for lending money (79% and 66%, respectively).
- In the wake of the events of September 11th, 70% of workers and 65% of employers say that the impact that a terrorist act could have on consumer confidence and the ability of their company to conduct commerce is a very or extremely important indicator of economic health.

In the past three years, workers and employers have faced a volatile labor market characterized by corporate restructuring and job losses. Not surprisingly, workers and employers have different perceptions of their experiences in the workplace:

- Since 2001, 18% of workers have been laid off from a full or part time job (14% and 4%, respectively). During this same time, 25% of employers say that their company has laid off workers. For workers who escaped layoffs, one in three (31%) worked at a company where others were laid off in that time.
- Layoffs have sizable costs for those workers who remain employed. In the period after their coworkers were laid off, 53% experienced decreased morale, 48% experienced increased workloads, and 45% experienced increased fear of losing their own job.
- Finally, a full 44% of workers say that they or a family member have been laid off from a full or part time job at some point in their lives (40% and 4%, respectively).

- Among workers who were laid off, 16% say that their company moved jobs to another country; only 1% of employers say their company has moved jobs outside the United States. However, the majority of both workers and employers believe that government should take steps to prevent jobs from being moved to other countries (72% and 66%, respectively).
- More than two-thirds (68%) of employers say that they took steps prior to laying off workers to prevent layoffs.
 In stark contrast, only 22% of workers say their employers did so.
- Among workers, 61% think that employers have a responsibility to assist workers they have laid off in finding another job; only 52% of employers say the same.

- Not only do workers and employers have different perceptions of the workplace, the labor market, and layoffs, their opinions also diverge with regards to government policies and interventions for laid off workers:
- More than one in three (36%) workers believe that government should assist laid off workers pay for education and training for new jobs and career. Only one in five (20%) employers say the same.
- Neither workers nor employers rate the performance of President Bush with regards to jobs very highly. Only 7% of workers and 18% of employers say that President Bush is doing an excellent job handling issues related to jobs.

Section 1: Workers, Employers, and Economic Issues: Judging the Health of the American Economy

Today, workers remain very concerned about economic issues. Even though economic growth has taken hold since Summer 2003, it is not resulting in more optimistic attitudes about the labor market. For example, 44% of workers say that they are very concerned about the current unemployment rate, up from 36% in our July 2003 survey and approximately 18% at the peak of the economic expansion (Work Trends, January 2000) (see Fig. 1.1). Women, in particular, express a great deal of concern about the unemployment rate, with 54% saying they are very concerned, compared to 35% of men. Likewise, African-American workers are more likely than white workers to be very concerned about the rate of unemployment (68% and 41%, respectively). Workers who earn less than \$40,000 a year are more likely than those who earn \$40,000 or more to say they are very concerned about the current rate of unemployment (55% and 40%, respectively). Finally, Democrats and Republicans have very divergent opinions on this issue. For

example, 56% of workers who say they are Democrats are very concerned about the current unemployment rate. In stark contrast, only 28% of Republicans say the same.

More than half (51%) of all workers say they are very concerned about job security for those currently working, up from 42% in

44% of workers say that they are very concerned about the current unemployment rate, up from 36% in our July 2003 survey and approximately 18% at the peak of the economic expansion.

July 2003 and nearly twice (26%) the share of workers who said the same in January 2000. Again, gender, race, income level, and political affiliation influence how a worker views this issue. African-Americans express overwhelming concern, with 71% saying they are very concerned, compared to 49% of white workers. In addition, women are more likely than men to say that they

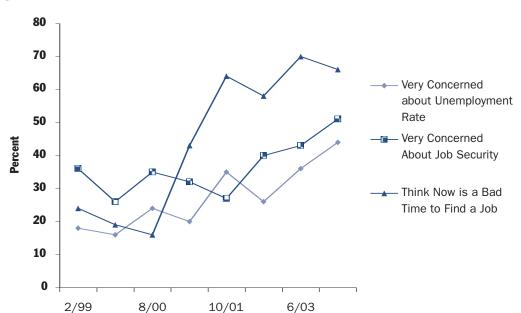


Fig. 1.1: Worker Concern About Economic Issues, Over Time

In thinking about the job situation today, 66% say that now is a bad time to find a quality job. This is a slight improvement from June 2003, when 70% of workers said that now is a bad time to find a good job but a drastic jump from August 2000, when only 16% of workers said now is a bad time to find a good job.

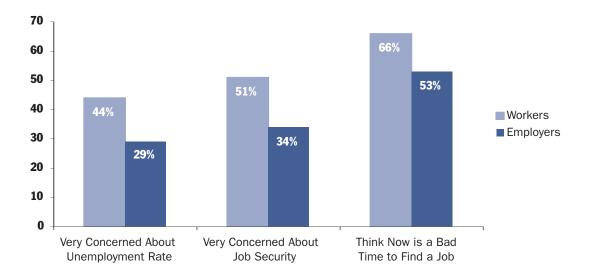
are very concerned about job security (57% and 46%, respectively). Among workers earning less than \$40,000 a year, 61% say they are very concerned about job security for those currently working, compared to 46% of those earning more. Again, Democrats are far more likely than Republicans to say they are very concerned about this issue (62% and 33%, respectively).

In thinking about the job situation today, 66% say that now is a bad time to find a quality job. This is a slight improvement from June 2003, when 70% of workers said that now is a bad time to find a good job but a drastic jump from August 2000,

when only 16% of workers said now is a bad time to find a good job. Women are more likely than men to say now is a bad time to find a quality job (75% and 67%, respectively), as are Democrats compared to Republicans (79% and 59%, respectively).

Employers also are concerned about the American economy, although significantly less so than workers. For example, only 29% of employers say they are very concerned with the current unemployment rate, compared to 44% of workers (see Fig. 1.2). Slightly more than one-third (34%) of employers are very concerned about job security for those currently working; however, only 21% are as concerned about their own job security. While 25% of employers surveyed say they have been laid off from a full-time job at some point, only 4% say it is likely that they will be laid off from their job in the next three to five years. Were they to be laid off, 40% of employers say that now is a good time to find a quality job.





Workers and employers consider a number of factors when judging the health of the economy and their security within it. For example, 76% of workers say that the number of people who are out of work is an extremely or very important indicator of the U.S. economy's health (25% and 51%, respectively). Nearly one-third (32%) of women think this is an extremely important indicator, compared to 19% of men. Likewise, nearly twice as many African-American workers as white workers say the same (41% and 23%, respectively). Nearly one-third (31%) of Democrats believe that the number of people out of work is an extremely important indicator. In stark contrast, only 17% of Republicans agree.

Employers are slightly less reliant on the number of people who are out of work as an economic indicator, with 66% saying it is extremely or very important (18% and 48%, respectively) (see Fig. 1.3). Employers are more likely to look to the interest rates banks charge for lending money as an extremely or very important economic indicator (21% and 58%, respectively).

Workers and employers both are less apt to view stock prices as an important economic indicator. For example, only 7% of workers say that the price of major industrial stocks is an extremely important indicator, while 32% say it is very important. Among employers, 39% believe this is an extremely or very important indicator (6% and 33%, respectively). Likewise, only 34% of workers and 31% of employers say the prices of stock in high tech companies are extremely or very important.

Finally, workers and employers were asked to consider the impact that a terrorist act could have on consumer confidence and the ability of their company to conduct commerce. Nearly one-fourth (23%) of workers say that the impact of terrorism is an extremely important indicator of the health of the American economy, as do 25% of the nation's employers. Another 47% of workers and 39% of employers say it is very important.

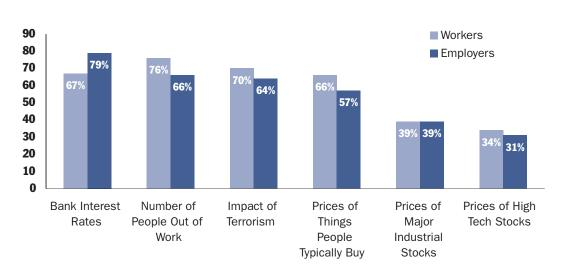


Fig 1.3: Judging the Health of the U.S. Economy: Workers vs. Employers

Section 2: Layoffs and the American Workplace

For one in two workers, layoffs are a reality, either for themselves or a family member. Since 2001, nearly one-fifth (18%) were laid off from a full or part time job. The incidence of layoffs cuts across gender, race, level of formal education, and even income level. Whereas workers earning less than \$40,000 a year are more likely than those earning more to have been laid off themselves (27% and 14%, respectively), higher income workers are more likely than lower income workers to work in a firm where others were laid off (36% and 22%, respectively) (see Fig. 2.1).

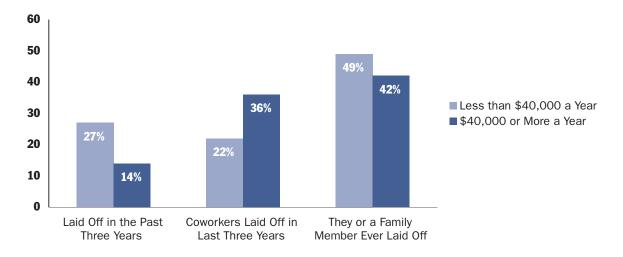
For those Americans that escaped layoffs thus far, one in three (31%) work at a company where others were laid off in that time. In addition, a full 44% of workers say that they or a family member have been laid off from a full or part time job at some point in their lives (40% and 4%, respectively). These layoffs have sizable costs for those workers who remain employed. In the period after their coworkers were laid off, 53% experienced decreased morale, 48% experienced increased workloads, and 45% experienced increased fear of losing their own job.

Fig. 2.1: Incidence of Layoffs, by Income

Several factors dominate why layoffs occur, with outsourcing playing a minor role. In describing their own layoff, 16% of workers report that their company moved some of its jobs to another country, such as Mexico, Canada, or India. More than one third (36%) of these jobs were manufacturing/assembly jobs, while 32% were technical/computer jobs. Another 27% were construction jobs. In considering the reason for the relocation of jobs, 73% of workers say it is because the company is able to offer lower compensation (wages and benefits) to workers in other countries.

For laid off family members, 22% say their layoff occurred because their employer closed down or moved. Nearly one-third (32%) say there was insufficient work at their employer, and 13% say it was because their particular department was closed down.

Employers maintain that layoffs are a final response to growing competition, rising wage costs, and slack production demand. However, our survey demonstrates that workers do not share employers' perceptions. Only 22% of workers say that their



Layoffs have direct costs to individuals and their families. The majority of workers were not offered a severance package or other compensation and many received little or no warning about their job loss.

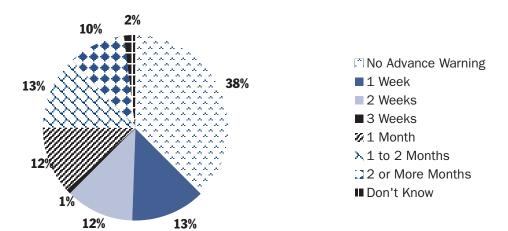
employer took steps prior to laying off workers to try and avert the loss of jobs, such as reducing standard work hours and overtime. For example, among the 22% of employers who did take such steps, 29% reduced the standard work hours of its employees, while 16% reduced overtime. One in ten (10%) offered voluntary early retirement and 8% implemented pay cuts or freezes.

One reason why layoffs during the job loss recovery have become part of the public discourse is that they cut across experience, skill, occupations, and industries. Among those laid off, 22% were in the service sector, while 11% held managerial positions. One-tenth, respectively, were in manufacturing, technical occupations, and clerical and sales. The majority of these workers had been employed at their job for one to two years or three to five years prior to being laid off (29% and 25%, respectively), while another 25% had held their job for six years or more. Nearly half (46%) had employer sponsored health insurance at the time they were laid off, particularly male workers with higher levels of formal education and higher earnings. For example, only 40% of workers earning less than \$40,000 a year had health care at the time they were laid off, compared to 58% of workers earning more. Similarly, only 36% of workers with a high school degree or less had health care, compared to 54% of college educated workers.

Layoffs have direct costs to individuals and their families. The majority of workers were not offered a severance package or other compensation and many received little or no warning about their job loss. The Worker Adjustment and Retraining Notification Act (WARN)is a Federal law that requires employers with 100 or more employees to give their workers sixty days notice before a plant closing or mass layoff. 1 The purpose of the WARN Act is to provide workers with time to seek new employment or retraining opportunities and to plan for the transition phase after the layoff. Despite this notification requirement, more than one-third (38%) of all workers report that they did not receive any advance warning of their impending job loss, while 25% received only between one and two weeks notice. (see Fig. 2.2). Among laid off workers, only 21% were offered a severance package or other type of compensation. Lower income, less educated workers were least likely to have been offered a severance package. For example, 85% of workers earning less than \$40,000 a year did not receive any sort of severance, compared to 70% of their higher earning coworkers. Similarly, 85% of workers with a high school

¹ In general, employers are covered by WARN if they have 100 or more employees (employing approximately 63% of the nation's workers), not counting employees who have worked less than six months in the last twelve months and not counting employees who work an average of less than twenty hours a week. Private, for-profit employers and private, nonprofit employers are covered, as are public and quasi-public entities which operate in a commercial context and are separately organized from the regular government. Regular Federal, State, and local government entities that provide public services are not covered. Employees entitled to notice under WARN include hourly and salaried workers, as well as managerial and supervisory employees. Business partners are not entitled to notice. A covered employer must give notice if an employment site (or one or more facilities or operating units within an employment site) will be shut down, and the shutdown will result in an employment loss for fifty or more employees during any thirty day period. This does not count employees who have worked less than six months in the last twelve months or employees who work an average of less than twenty hours a week for that employer. These latter groups, however, are entitled to notice.

Fig. 2.2: Time in Advance that Workers Received Notice of Their Layoff



education or less did not receive a severance package or other compensation from their employer, compared to 75% of workers with a college education.

Nor did many workers receive support services from their employer. For example, only 14% received continuing wages or salary for a period of time and only 11% received career counseling. Even fewer (9%) received job or skill training. Employers are most likely to extend a worker's health benefits, as reported by 27% of workers. Not surprisingly, lower income workers were much less likely than higher income workers to have received assistance from their employers after being laid off.

Despite the modest level of assistance and support workers received from their employer, nearly two-thirds (61%) think that employers have a responsibility to assist the workers they lay off. Lower income workers and workers with less formal education are more likely than other workers to believe in employer responsibility. Among workers

earning less than \$40,000 a year, 67% believe that employers have a responsibility to assist the workers they lay off, compared to 59% of those earning more. Two-thirds (66%) of workers with a high-school education or less also support employer responsibility, more than both college-educated workers and workers with a post-graduate education (58% and 57%, respectively).

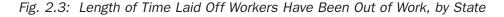
Workers in certain "battleground" states where the November 2004 Presidential election is predicted to be a particularly competitive race sometimes hold different perceptions and opinions than workers in other states.² For example, 20% of workers in battleground states say that their company moved jobs to another country, compared to 14% of workers in other states. Battleground state workers are more likely than other workers to have been in the manufacturing industry at the time they were laid off (15% and 7%, respectively), while other workers were more likely than battleground state workers to have been laid

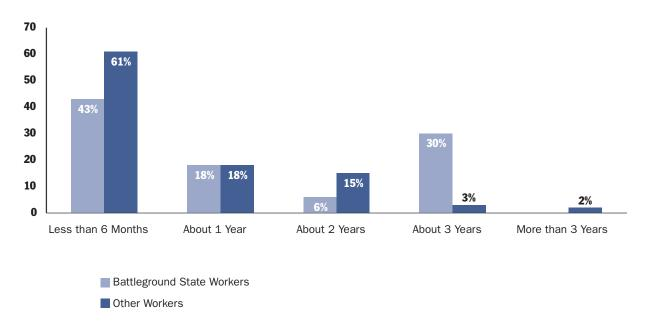
 $^{^2}$ These "battleground" states include Arizona, Arkansas, Florida, Iowa, Louisiana, Maine, Michigan, Missouri, Nevada, New Hampshire, New Mexico, Ohio, Oregon, Pennsylvania, Tennessee, Washington, West Virginia, and Wisconsin.

off from service jobs (28% and 13%, respectively). More than half (51%) of battleground state workers say they had employer-sponsored health insurance at the time they were laid off, compared to 44% of other workers. However, 24% of other workers received a severance package from their employer, compared to 15% of battleground state workers. More than three-fourths (77%) of workers from battleground states have found a new full or part time job since being laid off, while only 66% of other workers have done the same. At the same time, other workers are more likely than battleground state workers to say their new job pays more than the job they held at the time they were laid off (41% and 31%,

respectively).

Battleground state workers have been out of work longer than many other workers. For example, 43% of battleground state workers have been out of work for less than six months, while 37% have been out of work for two or more years. In contrast, 61% of other workers have been out of work for less than six months, and only 20% have been out of work for two or more years. (see Fig. 2.3).





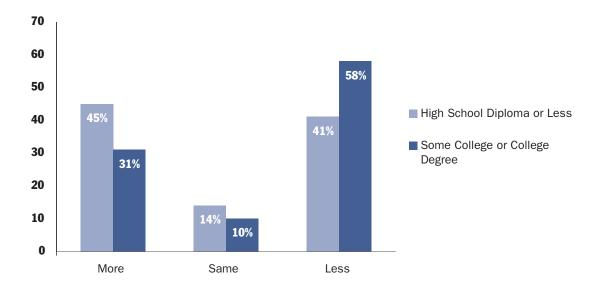
Section 3: Losing One Job, Finding the Next

Upon initial inspection, the reemployment experiences of laid off workers looks promising. Since being laid off, 95% of workers of all education and income levels have found a new full or part time job (71% and 24%, respectively). However, the glass is half full. Consistent with evidence in the academic literature on dislocated workers, half (50%) of these workers are now earning less than before being laid off. One in three (32%) workers earning less than \$40,000 say they are now making more, while 43% of workers with a higher income level say the same. Interestingly, however, 44% of workers with a high-school education or less say they are now earning more than before being laid off. In contrast, 31% of college educated workers and 29% of workers with a postgraduate education say the same (see Fig. 3.1).

Further, it took time for these workers to find new jobs. After their layoff, 67% of workers were unemployed for less than six months. It took 23% six months to a year to

find a new job. Workers use a variety of coping strategies. Half (51%) of workers say that they collected unemployment insurance benefits, the most important policy tool for replacing one's income. Workers do not rely on one single strategy for finding a new job. They use the want ads, rely on friends, and their former employer. For example, 33% of workers say that they found another job through a friend, significantly less than the 47% who did the same in July 2003. Likewise, 23% found a job through the newspaper, compared to 46% of workers in July 2003. Surprisingly, the Internet's use is still quite low. Fewer workers used the Internet in either March 2004 or July 2003 (16% and 13%, respectively). Finally, 8% of workers found a new job with help from their former employer (see Fig. 3.2).

Fig 3.1: Earnings After Reemployment, by Education Level

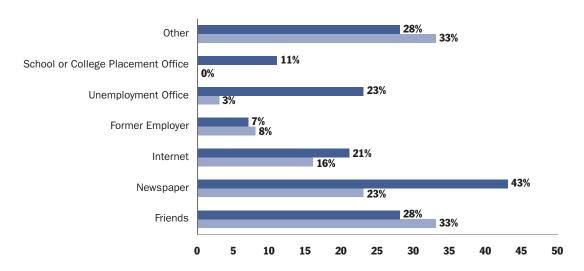


If they had been available, workers say, many financial and nonfinancial services would have made the transition back to being employed much easier.

Some workers also use the time to improve their skills. While unemployed, 26% of laid-off workers enrolled in some form of education or training courses. Among the few who did participate in education and training, 43% said it was helpful in getting another job.

Our evidence suggests a mismatch or disconnect between the reemployment services provided and what laid off workers need to rejoin the labor market. If they had been available, workers say, many financial and nonfinancial services would have made the transition back to being employed much easier. For example, 28% said that a longer time period for unemployment benefits would have been helpful. More than half (53%) say that education or training for a new skill would have been helpful, while 46% say that assistance looking for work would have helped them find a new job. One in four (26%) of workers would have appreciated assistance in relocating to a community where jobs are more plentiful. Since all of these forms of assistance exist, we must examine how well the information is disseminated, whether eligibility requirements act as barriers, and how effectively the services are delivered.

Fig 3.2: Strategies to Find Another Job, Workers Who Have Found New Unemployment Vs. Workers Who Have Not



■ Laid-Off Workers Who Have Not Found New Employment

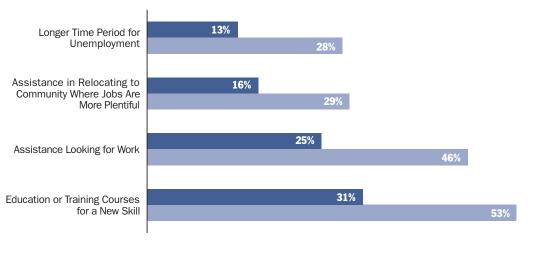
■ Laid-Off Workers Who Have Found New Employment

Section 4. Losing One Job, Still Searching for Another

Of the 18% of workers who have been laid off in the last three years, 5% have not found a new job. Among these workers, more than half (54%) have been out of work for less than six months. However, the remainder have been out of work for a year or more, with 13% saying that they have been out of work for more than three years. After being laid off, only 27% of workers collected unemployment benefits from the government; 41% of these workers are still collecting unemployment.

Like their coworkers who have found new employment since being laid off, these workers are using a number of methods to find a new job. Nearly 43% look in the newspaper, while 28% rely on friends. One in five (21%) are using the Internet to locate job opportunities, and 11% are seeking help from a school or college placement office. A small number (7%) are seeking help from their former employer. However, workers say they could use help in their search, including assistance looking for work and education or training courses for a new skill (31% and 25%, respectively) (see Fig 4.1).

Fig. 4.1: Services Job Seekers Would Have Found Useful, Workers Who Have Found New Unemployment Vs. Workers Who Have Not



■ Laid Off Workers Who Have Found New Employment

■ Laid Off Workers Who Have Not Found New Employment

Section 5. Employers and Layoffs

During the last three years, 25% of employers say that their company or workplace laid off workers. Manufacturers are the most likely to say they laid off workers, with 40% saying they did so, compared to 25% of finance/insurance/real estate employers, 16% of retail and wholesale trade employers, and 26% of other types of employers. Among employers who laid off workers, 44% say it was because there was insufficient work at their company or workplace, while 21% say it was due to the completion of seasonal work. A small minority say it is because a particular department closed down or because the company closed down or moved (7% and 2%, respectively). Other reasons given for layoffs include the slowdown of the economy, changes in the industry, or a general restructuring of the company. Only 1% of employers report that their company moved any of its jobs to another country, while only 2% say that their company is planning to do so.

In contrast to the reports of workers, the majority (68%) of employers say that they took steps prior to laying off workers to prevent the layoffs. These steps include reducing the number of overtime shifts allowed by workers (25%), reducing standard work hours for workers (16%), and implementing pay cuts or freezes for workers (15%). Only 2% say that they offered voluntary early retirement to workers, while 38% say they took other steps, such as trying to increase production levels and/or the level of business of their company, trying to find more work and contracts, and cutting back on nonessentials.

Employers offer a range of notice to their workers regarding when they would be laid off. For example, only 10% of employers say that they gave their workers no advance notice, while 19% say that they In contrast to the reports of workers, the majority (68%) of employers say that they took steps prior to laying of workers to prevent the layoffs.

gave them only one week. Among other employers, 17% provided their workers with two weeks' notice, while 6% gave three. Nearly one-fifth (18%) gave laid off workers one month notice, while 25% gave their workers more than one month notice. The vast majority (92%) of employers say they notified their workers of their impending layoff in person, while a fraction notified their workers by phone or letter (3% and 2%, respectively).

More than one-fourth (27%) of employers say that the climate of increased layoffs in their company has increased concern among workers a lot, while 20% say it has done so some. However, 25% say it has done so only a little, and 28% say it has not done so at all. To lessen employee concern, 77% of employers report that they convened meetings to keep workers informed of new developments, while 23% have circulated memos to do the same. Nearly one-third (32%) held social gatherings to increase employee morale, while 21% have provided education and training to increase employee skill levels.

The majority (75%) of employers did not offer their laid off workers a severance package or other compensation. Only 17% of employers offered a severance package or other compensation to all of their laid off workers, while 8% offered it to some workers. However, among those who did offer severance, 93% believe that it was a fair offering and commensurate with the workers' years of service to the company.

Only 29% of employers think that there are steps their company can take to reduce the likelihood that workers will have to be laid off in the future.

Only 8% of employers say that they anticipate layoffs in their firm or workplace in the next twelve months. This is fortunate, considering only 29% of employers think that there are steps their company can take to reduce the likelihood that workers will have to be laid off in the future. Among those who think steps can be taken, offering training and education to increase worker skills and productivity, reducing overtime, and reorganizing the company's internal structure all garnered equal support.

Employers sometime offer laid off workers post employment services. Among the employers surveyed, 29% say that they offered laid off workers extended health benefits, while 21% provided continuing wages or salary for a period of time. One in five (19%) say they offered job placement assistance, while 12% offered job or skill training and 8% career counseling. However, nearly one in two (49%) of all employers say they do not offer laid-off workers any services.

In considering what services their company should offer laid-off workers, employers are most likely to cite extended health care benefits and job placement assistance (25% and 24%, respectively), followed by continuing wages or salary for a period of time (21%). Only 13%, respectively, say that their company should provide career counseling or job or skill training (see Fig. 5.1).

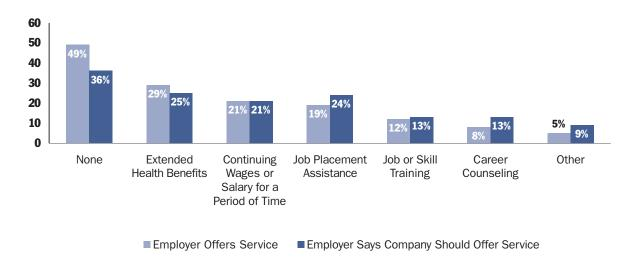


Fig 5.1: Post-Employment Services for Laid-Off Workers

Section 6. The Politics of Dislocated Workers

These responses reveal an interesting dichotomy. Workers feel responsible for their welfare; however, they assert the importance of strong safety nets and initiatives that help them retool during times of economic downturn. Workers believe that they are mainly responsible for finding a new job after they have been laid off, but they do see a role for both government and employers to play in assisting them. For example, 40% of workers say that they are responsible for helping themselves. In stark contrast, only 16% say the government is mainly responsible and 19% say that employers are mainly responsible for helping laid off workers (see Fig. 6.1).

One in two (52%) employers believe that employers have a responsibility to assist workers they have laid off in finding another job. More than half (59%) of all employers believe that when people are laid off from work, workers are mainly responsible for helping themselves. In stark contrast, only 11% think that employers are mainly responsible, while 14% say that government should assume this responsibility.

One role for government is to assist laid off workers in receiving job training. More than one-third (36%) of workers say the government should make it a priority to provide financial incentives to education and training organizations. Surprisingly, only 17% say government should provide financial incentives to the people who need the training, and 19% to employers who train workers. One-fourth (22%) say it should be a combination of the three.

Employers take a similar view. Among employers, 40% say the government should make it a priority to provide financial incentives to education and training organizations that offer job training, while 23% say it should go to employers. One-fifth (20%) of employers support providing money directly to the people who need job training.

Workers believe that unemployment insurance, job placement, job training, and extended health insurance are the key services the government can provide laid off workers (see Fig. 6.2). For example, 38% say that unemployment insurance benefits are the most important service the

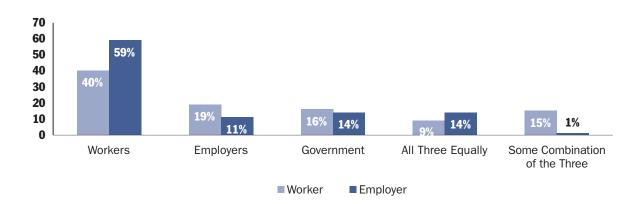


Fig 6.1: Who Is Mainly Responsible for Helping Laid Off Workers, Employers vs. Workers

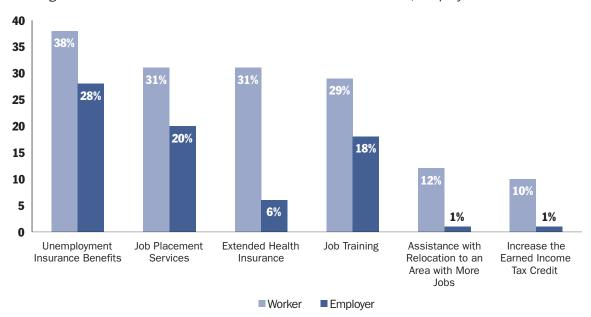


Fig 6.2: Services Government Can Provide Laid-Off Workers, Employers vs. Workers

government can provide, while 31% cite job placement services. Nearly one-third (31%) believe that job training and extended health insurance are services that government can provide laid-off workers. Workers cite also assistance with relocation to an area with more jobs and an increase in the Earned Income Tax Credit as important services (12% and 10%, respectively).

Only 7% of workers say that Bush is doing excellent in handling issues related to jobs. In stark contrast, 32% say he is doing a poor job. Among employers, only 18% say that President Bush is doing an excellent job on job issues, and 22% rate his performance as poor.

Employers also are most likely to cite unemployment insurance benefits as the most important government service, while 20% believe job placement services are the most important. Slightly less than one-fifth (18%) say that the government should provide job training, and only 1% support an increase the Earned Income Tax Credit.

More than one-third (36%) of workers strongly agree that the government should assist laid off workers to pay for education and training for new jobs and careers, while more than half (57%) strongly agree that the government should assist laid off workers to maintain their health insurance. Employers offer less support for these initiatives. For example, only 20% of employers strongly agree that the government should pay for education and training, and 39% say that government should assist laid off workers to maintain their health insurance (see Fig. 6.3).

Neither workers nor employers give high marks to either President Bush or the Republican or Democratic parties when it comes to job issues. Only 7% of workers say that Bush is doing excellent in handling issues related to jobs. In stark contrast, 32% say he is doing a poor job. Among employers, only 18% say that President Bush is doing an excellent job on job issues, and 22% rate his performance as poor (see Fig. 6.4). When asked who is doing a better job in Congress handling issues related to jobs, less than one-fifth of workers say

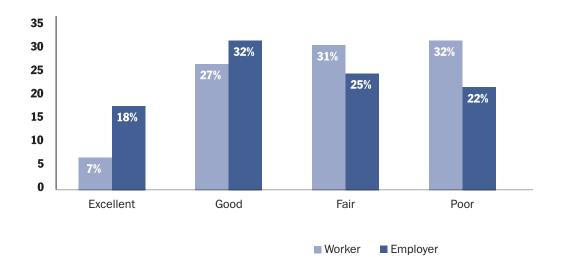
either Republicans or Democrats (15% and 19%, respectively), with 54% saying that neither party is doing a good job.
Republicans fare better than Democrats with employers, with 34% of employers saying that the Republicans in Congress are doing an excellent or good job handling issues related to jobs. In contrast, only 18% of employers say the same about the Democrats in Congress.

When asked if they support a recent proposal by the federal government to provide unemployed individuals with a personal re-employment account, as well as a cash bonus for early return to work, 49% of employers favor such a proposal, 39% oppose it, and 12% indicate that they do not know.

Fig 6.3: Government Assistance to Laid Off Workers: Employers vs. Workers



Fig 6.4: Workers and Employers Rate President Bush



Conclusion

The findings of the Work Trends survey demonstrate that worker uncertainty regarding the economy, the labor market, and the workplace and their place within it continues despite positive economic growth. Workers of various income and education levels, ethnicity, and political affiliation are very concerned about unemployment and job security, and do not believe that now is a good time to find a quality job in America.

Sparking this concern is the fact that large numbers of workers are experiencing job loss themselves, amongst their coworkers, or in their families, but are finding sporadic or little access to services that could reconnect the unemployed to jobs, particularly jobs that are of equal or greater income. Few workers have benefitted from policies such as the WARN Act or extended health insurance. Workers report that relatively few employers provide outplacement services or severance.

Both workers and employers see workers as primarily responsible for finding new employment after being laid off, but disagree as to the level of employer responsibility. While the majority of workers believe that employers have at least some obligation to assist the workers they lay off find a new job, many employers do not. However, both workers and employers seek a stronger role for government in assisting workers and to support them while they remain unemployed. Many workers and employers agree that government should encourage workers to obtain additional job training by funding employers who train workers, education and training organizations who offer job training, and workers themselves who need job training. This survey finds that the current mix of

Workers, employers, and government must work together to support laid-off workers and to assist them in finding new employment.

federal supports and employer assistance for the unemployed is a patchwork affair that falls far short of what workers say they would prefer.

The continuing decline of union and association protections, the ongoing importance of high profit margins to the capital markets, and the ready availability of moving service and production facilities to developing nations, suggest that the benefits of reducing payroll and laying off workers are a ready option for employers. While employers describe many strategies they say they use to assist workers they must lay off, often it is workers alone who bear the costs of losing and finding a job, providing for their health care and retirement benefits, acquiring job training and skills, and otherwise improving their employability. Many Americans must shoulder the social and economic costs of an inefficient labor market and economy.

Workers, employers, and government must work together to support laid-off workers and to assist them in finding new employment. Workers cite several services that would be useful, including job training and placement services, extended health insurance, and unemployment insurance benefits. Strengthening already existing programs that provide these services, and creating new ones to address unmet needs, should be a priority for both employers and government.

Appendix A: Methodology

The worker survey was conducted from February 5 through March 3, 2004 by the Center for Survey Research and Analysis (CSRA) at the University of Connecticut. This report is based on a total of 1,007 telephone interviews completed with adult members of the workforce in the contiguous United States.

Interviews were conducted at the CSRA's interviewing facility in Storrs, Connecticut, using a Computer Assisted Telephone Interviewing (CATI) system. All CSRA surveys are conducted by professional survey interviewers who are trained in standard protocols for administering survey instruments. All interviewers assigned to this survey participated in special training conducted by senior project staff. The draft survey questionnaire and field protocols received extensive testing prior to the start of the formal interviewing period. Interviews were extensively monitored by center staff to insure CSRA standards for quality were continually met.

The sample for this survey was stratified to insure that regions, as defined by the U.S. Bureau of the Census, were represented in proportion to their share of the total U.S. population. Within each of these regions, telephone numbers were generated through a random-digit-dial telephone methodology to insure that each possible residential telephone number had an equal probability of selection. Telephone banks which contain no known residential telephone numbers were removed from the sample selection process. The sample was generated using the GENESYS sampling database under the direction of a CSRA survey methodologist. Once selected, each telephone number was contacted a minimum of four times to attempt to reach an

eligible respondent. Households where a viable contact was made were called up to twenty-five additional times. All households who initially refused to be interviewed were contacted at least one additional time by a senior interviewer who attempted to elicit cooperation. Within each household one adult was randomly selected to complete the interview.

A total of 1,462 adults were interviewed for this survey. Respondents who worked full or part time, or who were unemployed and looking for work, received a full interview. A total of 441 respondents who did not meet these criteria received a short interview that included demographic questions. An additional 14 respondents completed partial interviews and asked that the interview be completed after the field period had ended. The results of this report are based on a total of 1,007 complete interviews with members of the workforce. The final results were weighted to adjust for disproportionate probabilities of selection based on household size and telephone lines; additional weights were applied to match U.S. Bureau of the Census estimates for age, educational attainment, gender, and race.

The sample error associated with a survey of this size is +/- 3%, meaning that there is less than one chance in twenty that the results of a survey of this size would differ by more than 3% in either direction from the results which would be obtained if all members of the workforce in the contiguous U.S. had been selected. The sample error is larger for sub-groups. CSRA also attempted to minimize other possible sources of error in this survey.

A total of 502 telephone interviews were completed with businesses from February 20 through March 18, 2004. Calls were made from the central CSRA research facility in Storrs Connecticut by a select group of interviewers who specialize in interviewing business executives and other elite populations. Businesses were randomly selected from a database of all known businesses maintained by Dun and Bradstreet (D&B). Government offices were ineligible to participate. Workers and employers were not drawn from the same group; the workers interviewed most likely do not work for the employers interviewed.

The eligible respondent was an employee in a management position at the business or organization.

The final data were weighted according to population characteristics based on the number of employees, as identified by Dun and Bradstreet. These percentages were adjusted based on telephone screening to account for sample records in the D&B database which were either no longer a business or had fewer than five employees. The sample error is +/- 4% at the 95% confidence level.

The sampling frame used in the employer survey report yields a representative sample of the nation's employers. Consistent with common practice in survey research of employers, the sample frame for the employer survey excludes firms with fewer than five employees. The number of employees at the business was verified by interviewers at the beginning of the survey, and interviews with businesses reporting fewer than five employees were terminated. In addition to being difficult to contact, employers with fewer than five employees are often self-employed individuals and consultants and are not representative of employers that hire full-time workers or make policies affecting an actual workplace. Looking at the population of workers in the United States, only 5% of workers are employed by employers with fewer than five employees. In addition, the sampling frame excludes public sector employers (governments and institutions of higher education) so that the results reflect the perceptions and actions of private employers.

Appendix B: Survey Results

INT1. Hello, my name is _____ and I'm calling from the Center for Survey Research and Analysis at the University of Connecticut. We're conducting a brief national survey of employers regarding the American workforce.

I'm going to read you a list of some economic issues. For each issue that I read, please tell me whether you are very concerned, somewhat concerned, not too concerned, or not at all concerned about this.

Q1. The current unemployment rate (probe with categories 1-4 as needed-very somewhat, not too concerned or not at all concerned)

N=502

Very concerned	29%
Somewhat concerned	36%
Not too concerned	22%
Not at all concerned	13%
Don't know	0%

Q2. Job security for those currently working (probe with very, somewhat, not too concerned or not at all concerned)

N=502

Very concerned	34%
Somewhat concerned	33%
Not too concerned	17%
Not at all concerned	16%

Q3. Your own job security (probe with very, somewhat, not too concerned or not at all concerned)

N=502

Very concerned	21%
Somewhat concerned	14%
Not too concerned	18%
Not at all concerned	48%
Don't know	
Refused	

Q4. Thinking about the job situation in America today, would you say that now is a good time or a bad time to find a quality job?

N = 502

Good	40%
Bad	53%
Don't know	7%
Refused	

I am going to read you a list of indicators that might tell us how well the US economy is doing. For each one, I want you to tell me whether it is extremely important, very important, somewhat important, not very important, or not at all important as an indicator of the something that tells us about the health of the US economy.

Q5. The number of people who are out of work (probe with extremely, very, somewhat, not very, or not at all)

N=502

Extremely important	18%
Very important	48%
Somewhat important	26%
Not very important	5%
Not at all important	3%
Don't Know	1%
Refused	

Q6. The prices of the things people typically buy (probe with extremely, very, somewhat, not very, or not at all)

N=502

Extremely important	11%
Very important	46%
Somewhat important	31%
Not very important	8%
Not at all important	3%
Don't Know	1%
Refused	

Q7. The prices of major industrial stocks (probe with extremely, very, somewhat, not very, or not at all)

N=502

Extremely important	6%
Very important	33%
Somewhat important	39%
Not very important	14%
Not at all important	4%
Don't Know	5%
Refused	

Q8. The prices of stocks in high-tech companies (probe with extremely, very, somewhat, not very, or not at all)

N=502

Extremely important	5%
Very important	26%
Somewhat important	42%
Not very important	15%
Not at all important	7%
Don't Know	7%
Refused	

Q9. The interest rates banks charge for lending money (probe with extremely, very, somewhat, not very, or not at all) N=502

Extremely important	21%
Very important	58%
Somewhat important	14%
Not very important	4%
Not at all important	3%
Don't Know	0%
Refused	

Q10. The impact that a terrorist act could have on consumer confidence and the ability of your company to conduct commerce. (probe with extremely, very, somewhat, not very, or not at all)

N=502

Extremely important	25%
Very important	39%
Somewhat important	19%
Not very important	11%
Not at all important	4%
Don't Know	1%
Refused	1%

Now I am going to ask you some Q16. To which country(s) did your Other (please describe) 38% questions about your company's company move these jobs? (Record Don't Know experiences regarding its workers country verbatim. Accept multiple Refused responses.) Q11. During the last 3 years—that Q21. On average, approximately Don't know is, Winter 2001 through Winter how far in advance of the lay off did Refused 2003-did your company or workvour firm or workplace provide vour place lay off any of its workers? employees? (Ask open-ended and Q17. What kind of jobs did your N = 502company relocate? (Read codes 1-6.) code into categories.) N=12525% Yes (Go to Q11) N=2No (Go to Q23) 75% No advance warning 10% Technical/computer Don't Know (Go to Q23) 0% 1 week 19% Manufacturing/assembly 100% Refused (Go to Q23) 0% 2 weeks 17% Managerial 3 weeks 6% Construction Q12. How many workers were laid 1 month 18% Other (please specify) off? [record number] 1 to 2 months 7% Don't Know Don't Know 2 to 3 months 9% Refused Refused over three months 9% Q18. What was the primary reason Don't Know O13. Of the following, which best 5% your company relocated these jobs? describes the reason for the job loss Refused 2% N=2(es)? (Read codes 1-6.) Able to offer lower compensation (wages Q22. In which of the following ways N=125and benefits) to workers did your company notify workers Your company or workplace closed that they were being laid off? Allow To take advantage of tax incentives and down or moved 2% for multiple responses. (Read codes other types of government incentives A particular department was 1-5.) N = 125Take advantage of fewer environmental closed down 7% In person 92% regulations Insufficient work at your company or Utilize a workforce that is not unionized Phone 3% 44% workplace Better transportation infrastructure for Letter 2% 21% Seasonal work was completed getting inputs for the products that their Email 0% Other reason (please describe) 26% firm makes Other (please describe) 3% Don't Know Better transportation infrastructure for Don't Know 0% Refused getting products to consumers Refused Q14. Did your company move any of Q19. Did your company take steps Q23. How much concern has the cliits jobs to another country? prior to laying off workers to premate of increased layoffs created N = 125vent the layoffs? among your employees? Yes (Go to Q16) 1% N = 125N = 12599% No (Got Q15) Yes (Go to Q20) 68% A lot 27% Don't know (Go to Q15) No (Go to Q21) 29% Some 20% Refused Don't Know (Go to Q21) 2% A little 25% 28% Refused (Go to Q21) 2% None at all Q15. Is your company planning to DK/ref 1% move any of its jobs to another Q20. What steps were these? (Read country? N = 502codes 1-6.) N = 85Q24. Did you take any action to 2% Yes lessen employee concern? Reduced number of overtime time shifts N = 125No 98% allowed by workers 25% DK/ref Yes (Go to Q25) 53% Reduced standard work hours for

workers

workers

workers

some workers

Implemented pay cuts or freezes for

Offered voluntary early retirement to

Required early retirement of

42% 6%

16%

15%

2%

0%

No (Go to Q26)

DK/ref

Q25. What actions have you taken
to lessen employee concern?
N=66

Convene meetings to keep employees	s
informed of new developments	77%
Circulate memos to keep employees	
informed of new developments	23%
Hold social gatherings to increase	
employee morale	32%
Provide education and training to	
increase employee skill levels	21%
Other	20%
DK/ref	3%

Q26. Did your firm or workplace offer a severance package or other compensation to laid off workers? (Probe: if yes, to all laid off workers or to some laid off workers.)

N=125

Yes, to all workers	17%
Yes, to some workers	8%
No	75%
Don't Know	1%
Refused	

Q27. In your opinion, did your firm or workplace offer severance pay that was a fair offering and commensurate with the workers' years of service to the company?

N = 31

Yes	93%
No	4%
Don't Know	0%
Refused	3%

Q28. Do you anticipate layoffs in your firm or workplace in the next 12 months? N = 502

Yes	8%
No	90%
Don't Know	2%
Refused	0%

Do you think there are steps your company can take to reduce the likelihood that workers will have to be laid off? N = 502

Yes (Go to Q30)	29%
No (Go to Q31)	71%
Don't Know (Go to Q31)	
Refused (Go to Q31)	

Q30. What steps are these? (Ask open-ended and code into categories. Accept multiple responses)

N=12

Offering training and education to increase worker skills and	
productivity	8%
Reducing the amount of overtime	
employees are allowed to work	8%
Reducing standard work hours	
Implementing pay cuts or freezes	
Offering voluntary early retirement to	
some workers	

Requiring early retirement of some workers

Reorganizing the company's i	internal
structure	8%
Other (please describe)	76%

I am going to read you a list of services that employers sometimes offer laid off workers. For each one, please tell me whether this service currently is offered by your firm or workplace. (Read choices 1-6 and accept multiple responses.)

N = 502

21%
8%
19%
29%
12%
5%
49%
2%

Q32. What services do you think your company should offer laid off workers? (Ask open-ended and code into categories. Accept multiple responses) N = 502

21%
13%
24%
25%
13%
9%
36%
8%

Q33. When people are laid off from work, who should be mainly responsible for helping them? Is it government, employers or workers themselves? N=502

Government	14%
Employer	11%
Worker	59%
None—VOLUNTEER	0%
All three equally—VOLUNTEER	14%
Don't Know	1%

Q34. Do you think employers have a responsibility to assist workers they have laid off in finding another job? N=502

Yes	52%
No	42%
Don't Know	5%
Refused	1%

Q35. Have you ever been laid off from a full- or part-time job? (If yes, probe "Which?") N=502

Yes, full-time job	25%
Yes, part-time job	3%
No	72%

Q36. Do you think it is likely that you will be laid off from your job in the next three to five years? N = 502

Yes	4%
No	93%
Don't Know	3%

Q37. Which of the following policies should be a priority for the government in encouraging people to obtain additional job training? Should the priority be providing financial incentives to... (Read 1-3). N = 502

employers who train workers	23%
people who need job training	20%
education and training organiza	tions
who offer the job training	40%
Combination (VOL)	6%
Other(SPECIFY) (VOL)	4%
None	5%
Don't Know	2%

Q38. When a person is laid off from		
his or her job, what is the most		
important service that the govern-		
ment can provide to help people?		
(Ask open-ended, code into cate-		
gories.) N=502		

Unemployment insurance benefits	28%	
Job placement services	20%	
Job training	18%	
Assistance with relocation to an area		
with more jobs	1%	
Extend health insurance	6%	
Increase the Earned Income Tax		
Credit	1%	
Other	17%	
None	5%	
Don't Know	6%	

For the following questions, please tell me whether you strongly agree, somewhat agree, somewhat disagree, or strongly disagree.

Q39. The government should assist laid off workers in paying for education and training for new jobs and careers N=502

Strongly agree	20%
Somewhat agree	47%
Somewhat disagree	17%
Strongly disagree	15%
Don't Know	2%

Q40. The government should assist laid off workers in maintaining their heath insurance. N=502

Strongly agree	39%
Somewhat agree	34%
Somewhat disagree	13%
Strongly disagree	12%
Don't Know	2%

Q41. The government should provide longer periods of unemployment insurance benefits beyond the 26 weeks currently provided in most states. N=502

Strongly agree	14%
Somewhat agree	18%
Somewhat disagree	20%
Strongly disagree	47%
Don't Know	1%

Q42. The government should take steps to prevent jobs from being moved to another country? N=502

66%
14%
9%
9%
2%

Q43. Overall, how would you rate the job that President Bush is doing handling issues related to jobs? N=502

Excellent	18%
Good	32%
Fair	25%
Poor	22%
Don't Know	1%
Refused	1%

Q44. Overall, how would you rate the job that the democrats in Congress are doing handling issues related to jobs? N=502

Excellent	1%
Good	17%
Fair	42%
Poor	31%
Don't Know	8%
Refused	1%

Q45. Overall, how would you rate the job that the republicans in Congress are doing handling issues related to jobs? N=502

Excellent	8%
Good	26%
Fair	37%
Poor	23%
Don't Know	5%
Refused	1%

Q46. The federal government is considering providing unemployed individuals with a personal reemployment account, as well as a cash reemployment bonus for early return to work. Would you favor or oppose such a program? N=502

Favor	49%
Oppose	39%
Don't Know	12%

Now, I just have a few questions for classification purposes.

D1. I am going to read you a list of general activities undertaken by firms, please tell me the one that most closely corresponds to the primary work done by your business. (Read choices 1-11.)

N = 502

Agriculture, Forestry, Fishing,	
Mining	16%
Construction	0%
Manufacturing	12%
Transportation, Communications,	
Electric, Gas, and Sanitary Services	6%
Wholesale Trade	5%
Retail trade	15%
Finance, Insurance, and Real Estate	9%
Public Administration	0%
Healthcare	2%
Hospitality Services	5%
Other (specify)	29%

D3. For how long has your company or organization been in business? N=502

Less than 5 years	7%
5 to less than 10 years	11%
10 to less than 15 years	13%
15 to less than 20 years	10%
20 or more years	60%

D4. How many workers are employed at your company or organization? N=502

5-24 people	77%
25 to less than 100 people	18%
100 to less than 250 people	3%
250 to less than 500	2%
500 or more people	0%

D5. In what state is your business located? (Record verbatim. Accept multiple answers.)

Don't Know Refused

Thank you for your time and cooperation. Those are all the questions I have.

[record gender.]	N=502	
Male		70%

Female

30% INT1. Hello, my name is and I'm calling from the Center for Survey Research and Analysis at the University of Connecticut. We're conducting a brief national survey of the American workforce. May I please speak to the person in your household who is at least 18 years old and who has the next birthday?

QS1. Are you currently employed, are you unemployed and looking for work, or are you not employed and not looking for work?

N=1462

Employed (Go to QS2)	61%
Unemployed looking for work	
(Go to Q1)	8%
Unemployed and not looking	for work
(Go to INT2)	31%
Don't know (Go to D1)	
Refused (Go to D1)	

INT2 Why are you currently not working? (ASK AS OPEN END, BUT PICK ONE RESPONSE BELOW) N=449

Retired	56%
Unable to work due to disability	11%
Could not find employment	1%
Caring for children	9%
Caring for a sick or elderly relative	1%
Homemaker	9%
Student Not Working	6%
Other	7%
Don't Know	
Refused	

All respondents to INT2 go to D1.

QS2. Which statement best describes your current employment situation (READ CHOICES 1-5).

N=898

I work full-time for only one	
employer	63%
I work full-time for one employer as	nd
part-time for another employer	7%
I work one part-time job	14%
I work two or more part-time jobs	3%
I am self-employed	13%
Don't know	
Refused	

QS3. How many hours do you work in a typical week?

Enter 2 digits

80 or more hours per week
Don't know
Refused

I'm going to read you a list of some economic issues. For each issue that I read, please tell me whether you are very concerned, somewhat concerned, not tooconcerned, or not at all concerned about this.

Q1. The current unemployment rate. (probe with categories 1-4 as needed) N=1007

Very concerned	44%
Somewhat concerned	36%
Not too concerned	13%
Not at all concerned	7%
Don't know	
Refused	

Q2. Job security for those currently working. N=1007

Very concerned	51%
Somewhat concerned	33%
Not too concerned	12%
Not at all concerned	4%
Don't know	1%
Refused	

Q3. Thinking about the job situation in America today, would you say that now is a good time or a bad time to find a quality job?

N=1007

Good	29%
Bad	66%
Don't know	5%
Refused	

I am going to read you a list of indicators that might tell us how well the US economy is doing. For each one, I want you to tell me whether it is extremely important, very important, somewhat important, not very important, or not at all important as an indicator of the something that tells us about the health of the US economy.

Q4. The number of people who are out of work (probe with extremely, very, somewhat, not very, or not at all) N=1007

Extremely important	25%
Very important	51%
Somewhat important	18%
Not very important	4%
Not at all important	1%
Don't Know	1%

Q5. The prices of the things people typically buy. (probe with extremely, very, somewhat, not very, or not at all) N=1007

Extremely important	15%
Very important	51%
Somewhat important	26%
Not very important	7%
Not at all important	1%
Don't Know	1%

Q6. The prices of major industrial stocks (probe with extremely, very, somewhat, not very, or not at all) N=1007

Extremely important	7%
Very important	32%
Somewhat important	39%
Not very important	13%
Not at all important	3%
Don't Know	6%

Q7. The prices of stocks in high-tech companies. (probe with extremely, very, somewhat, not very, or not at all) N=1007

Extremely important	8%
Very important	26%
Somewhat important	41%
Not very important	16%
Not at all important	4%
Don't Know	5%

Q8. The interest rates banks charge for lending money. (probe with extremely, very, somewhat, not very, or not at all) N=1007

,	
Extremely important	18%
Very important	49%
Somewhat important	24%
Not very important	6%
Not at all important	1%
Don't Know	2%

Q9. The impact that a terrorist act
could have on consumer confidence
and the ability of your company to
conduct commerce.
** 400

	N=1007	
Extremely important		23%
Very important		47%
Somewhat important		17%
Not very important		8%
Not at all important		3%
Don't Know		3%

Now I am going to ask you some questions about your experiences in the workplace.

Q10. During the last 3 years—that is, 2001 up to the present—were you laid off from a full- or part-time job? N=1007

Yes, full-time job (Go to Q12A)	14%
Yes, part-time job (Go to Q12A)	4%
No (Go to Q10)	83%
Don't Know(Go to Q10)	0%

Q11. Did others in your firm or workplace get laid off in the last 3 years? N=769

Yes (Go to Q11)	31%
No (Go To Q12)	68%
Don't Know (Go to Q12)	1%

Q12. In the period after your coworkers were laid off, did you experience any of the following? (Read 1-5. Accept multiple answers.) N=240

Increased workload	48%
Longer hours/more shifts	33%
Decreased morale	53%
Increased fear of losing own job	45%
Other (please describe)	4%
None of the Above	19%
Don't Know	1%

Q13. Have you or a family member ever been laid off from a full- or part-time job? N=834

Yes, full-time job (Go to Q13)	40%
Yes, part-time job (Go to Q13)	4%
No (Go to Q46)	55%
Don't Know (Go to Q46)	1%

Q14. How often has that happened to you or a family member?

N = 460

Once	44%
Twice	30%
Three times	14%
Four to five times	6%
More than five times	6%
Don't Know	1%

Thinking about the most recent time that you or a family member was laid off from a full-time job:

Q15. How long ago were you or a family member laid off?

N = 542

Within the last six months	18%
About a year ago	15%
More than a year ago	12%
More than two years ago	13%
More than three years ago	8%
Over three years ago	33%

Q16. Of the following, which best describes the reason for the job loss? (Read 1-4) N=542

Employer closed down or moved	22%
A particular department was closed	
down	13%
Insufficient work at the employer	32%
Seasonal job, work completed	8%
Other reason (please describe)	24%
Don't Know	1%
Refused	1%

Thinking now of when YOU were recently laid off:

Q17. To your knowledge, did your company move any of its jobs to another country? N=174

Yes (Go to Q17)	16%
No (Go to Q20)	83%
Don't know (Go to Q20)	2%

Q18. To which country(s) did your company move these jobs? [Record country verbatim. Accept multiple responses.] N=27

Don't know Refused

Q19. What kind of jobs did your company relocate? (Read codes 1-6.) N=27

Technical/computer	44%
Manufacturing/assembly	37%
Managerial	0%
Construction	30%
Other (please specify)	7%

Q20. What was the primary reason your company relocated these jobs? N=27

Able to offer lower compensation (wages and benefits) to workers	73%
To take advantage of tax	
incentives and other types of	
government incentives	4%
Take advantage of fewer	
environmental regulations	4%
Utilize a workforce that is	
not unionized	4%
Better transportation infrastructure	for
getting inputs for the products	
that their firm makes	4%
Better transportation infrastructure	for
getting products to consumers	0%
Other	17%
DK/ref	8%

Q21. Did your company take steps prior to laying off workers to prevent the layoffs?

N=174

Yes	22%
No (Go to Q22)	75%
Don't Know (Go to Q22)	3%

Q22. What steps were these? (Read codes 1-6.) N=39

Reduced overtime	21%
Reduced standard work hours	44%
Implemented pay cuts or freezes	13%
Offered voluntary early retirement	11%
Required early retirement of some	
workers	2%
Other (please describe)	31%
Don't Know	4%

Q23.	How ma	ny years had yo	u
been ei	nployed at	t the job prior t	O
being la	aid off?	N=174	

Less than six months	9%
Less than one year	13%
One to two years	29%
Three to five years	25%
Six to ten years	10%
More than ten years	15%

Q24. What was your occupation at the time you were laid off? (OPEN-END, Code into categories) N=174

$\mathbf{p} \cdot \mathbf{c} \cdot \mathbf{d}$	1.00/
Professional	10%
Managerial	11%
Service	22%
Manufacturing	10%
Processing	2%
Technical	10%
Clerical and sales	11%
Agriculture	1%
Health care	2%
Other	21%

Q25. Did you have employersponsored health insurance at the time you were laid off?

N=174

Yes	46%
No	54%

Q26. How far in advance of your lay off did you receive notice from your employer? N=174

No advance warning	38%
1 week	13%
2 weeks	12%
3 weeks	1%
1 month	12%
1 to 2 months	13%
2 to 3 months	6%
over three months	4%
Don't Know	2%

Q27. Did your employer offer you a severance package or other compensation? N=174

Yes (Go to Q27)	21%
No (Go to Q28)	78%
Don't Know	1%

Q28. In your opinion, was your severance pay a fair offering and commensurate with your years of service to the company? N=174

Yes	50%
No	49%
Don't Know	2%
Refused	

Q29. I am going to read you a list of services that employers sometimes offer laid off workers. For each one, please tell me whether this service was made available to you (Read 1-6.) (Ask as separate questions)

N=174

Continuing wages or salary for a period of time 14% Career counseling 11% Job placement assistance 17% Extended health benefits 27% Job or skill training 9% Other 11% NONE 45% Don't Know 3% Refused 2%

Q30. What services do you think an employer should offer laid off workers? (Read 1-6.) (Accept multiple responses) N=1007

Continuing wages or salary for	a period
of time	54%
Career counseling	41%
Job placement assistance	59%
Extended health benefits	69%
Job or skill training	48%
Other	6%
Don't Know	2%

Q31. Do you think employers have a responsibility to assist workers they have laid off in finding another job? N=1007

Yes	61%
No	35%
Don't Know	4%

Q32. Since being laid off, have you found a new full- or part-time job? N=130

Full-time job (Go to Q32)	71%
Part-time job (Go to Q32)	24%
No (Go to Q40)	5%

Questions for Laid-off Workers Who Have Found a New Job

Q33. Does your new job pay the same amount, more, or less than the job you had before you were laid off? N=124

More	37%
Same	14%
Less	50%

Q34. After being laid-off, how long did you remain out of work? N=124

Less than six months	67%
Six months to one year	23%
One to two years	8%
Two to three years	0%
Don't Know	2%

Q35. After being laid-off, did you collect unemployment benefits from the government? N=124

Yes	49%
No	51%

Q36. After being laid-off, how did you find another job? (Ask OPEN ENDED, code into categories. Accept multiple responses.)

N=124

Friends	33%
Newspaper	23%
Internet	16%
School or college placement office	0%
Unemployment office.	3%
Former employer	8%
Other	33%

Q37. When you were unemployed, did you enroll in any education or training courses? N=124		Q43. Are you currently still coing these benefits? N=31		Q48. What steps are these? (Ask open-ended and code into categories. Accept multiple responses)	
•		Yes	41%	N=333	
Yes	26%	No	59%	Get additional training or educate	ion in
No (Go to Q38)	74%	Q44. What approaches have yo	ou	my current field	34%
Q38.Was the education or	training	been using to find another job		Get training or education in a new	
course helpful to you in ge	tting	open-ended, Code into categor		field	20%
another job?	N=32	Accept up to three responses.)		Go back to college for a degree	14%
Yes	43%	N=115		Move to a location where jobs are	more
No	57%	None	6%	plentiful in my field	9%
000 16 1:	1 66 1	Friend(s)	28%	Other	45%
Q39. After you were laid when you were looking for		Newspaper	43%	Don't Know	5%
what other services would		Internet	21%	Refused	1%
found useful in your search		school or college placement office	11%	,	
1-5. Accept multiple answe		unemployment office	23%		
N=124		my former employer	7%	Overtions for All Workers	
Assistance looking for work	46%	Other (please describe)	28%	Questions for All Workers	
Longer time period for unempl	lovment		_	Q49. When people are laid off	from
benefits	28%	Q45. After you were laid off an		work, who should be mainly r	
Education or training courses	for a	when you were looking for a jo what other services would you		sible for helping them. Is it gove	
new skill	53%	found useful in your search? (I		ment, employers or workers	
Assistance in relocating to a c	ommunity	1-5. Accept multiple answers.)	Cuu	themselves? N=1009	
where jobs are more plentiful	29%	N=115		Government	16%
Other	10%	Assistance looking for work	31%	Employer	19%
Don't Know	6%	Longer time period for unemploym		Workers	40%
Refused	2%	benefits	13%	None (Vol.)	0%
[Go to Q50]		Education or training courses for a		All three equally (Vol.)	9%
-		skill	25%	Combination	15%
		Assistance in relocating to a comm	unity	Don't Know	1%
Questions for Laid Off Workers Who		where jobs are more plentiful	16%		. .
Have Not Found a New Jo		Other	26%	Q50. Which of the following	-
Have Not I build a New Job		Don't Know	15%	should be a priority for the go ment in encouraging people to	
Q41. How long have you been out of		Refused	1%	obtain additional job training	
work? N=115		,		Should the priority be providi	
Less than six months	54%			financial incentives to (Read	_
About a year	18%	Questions for Employed Workers		N=1009	
About two years	11%	Q46. Do you anticipate layoffs	in	employers who train workers	19%
About three years	2%	your company in the next twel		people who need job training	17%
More than three years	13%	months? N=780		education and training organizati	ons
Don't Know	2%	Yes	21%	who offer the job training	36%
Refused	1%	No	76%	Combination (VOL)	22%
040 46 1 : 1:1 66	11.1	Don't Know	3%	Other(SPECIFY) (VOL)	3%
Q42. After being laid-off, collect unemployment bend		Bont Islan	070	Don't Know	3%
the government? N=115		Q47. Do you think there are s		Refused	1%
	27%	you can take to reduce the like			
Yes (Go to Q42)	27% 69%	that you will be laid off in the	next		
No (Go to Q43)		three to five years? N=780			
Don't Know(Go to Q43)	3%		4001		
Refused (Go to Q43)	1%	Yes (Go to Q30)	43%		
		No (Go to Q31)	54%		
		Don't Know (Go to Q31)	4%		

Q51. When a person is laid off from		
his or her job, what is the most		
important service that the govern-		
ment can provide to help people?		
(Ask open-ended, code into cate-		
gories.) N=1009		

Unemployment insurance benefits	38%
Job placement services	31%
Job training	29%
Assistance with relocation to an are	ea
with more jobs	12%
Extend health insurance	31%
Increase the Earned Income Tax	
Credit	10%
Other	16%
Don't Know	5%

For the following questions, please tell me whether you strongly agree, somewhat agree, somewhat disagree, or strongly disagree.

Q52. Government should assist laid off workers to pay for education and training for new jobs and careers N=1009

Strongly agree	36%
Somewhat agree	40%
Somewhat disagree	13%
Strongly disagree	9%
Don't Know	1%

Q53. Government should assist laid off workers to maintain their heath insurance. N=1009

Strongly agree	57%
Somewhat agree	28%
Somewhat disagree	9%
Strongly disagree	4%
Don't Know	1%

Q54. The government should take steps to prevent jobs from being moved to other countries

N=1009

Strongly agree	72%
Somewhat agree	15%
Somewhat disagree	6%
Strongly disagree	6%
Don't Know	1%

55. Overall, how would you rate the job that President Bush is doing handling issues related to jobs? N=1009

Excellent	7%
Good	27%
Fair	31%
Poor	32%
Don't Know	3%

Q56. Overall, who do you think is doing a better job in Congress handling issues related to jobs? N=1007

Democrats	19%
Republicans	15%
Neither	54%
Don't know	13%
Refused	1%

Now, I just have a few questions for classification purposes.

D1. I am going to read you a list of occupations, please tell me the one that most closely corresponds to the work you most recently did or currently perform for your primary employer. (Read choices 1-11)

N=1007

Professional	18%
Managerial	10%
Service	16%
Manufacturing	7%
Processing	1%
Technical	9%
Clerical and sales	13%
Health Care	8%
Agriculture	4%
Other	12%
Don't Know	1%

[Ask of those employed]

D2. Which best describes your current primary employer? Is it a...(Read choices 1-5)

Private, for profit business

The government

A non-profit organization Myself-I am self employed I am unemployed Don't Know Refused

D3. Including all full and part time jobs, how many years in total have you been working?_____ (Enter 2 digits)

Don't Know Refused

D4. [Ask of those employed] How many people does the organization or company where you work employ? (Read choices)

N = 893

Less than 25 people		21%
25-99 people		15%
100-249 people		12%
250 or more people		46%
Don't Know	5%	
Refused	1%	

D5. What is your marital status? N=1462

Married	60%
Single	24%
Divorced	7%
Widowed	6%
Living with domestic partner	1%
Refused 1%	

D6. Do you have any children under the age of 18 who live at home?

N=1462

Yes 37% No 62%

D7. Are you a member of a labor union or teacher's association?

	N=1462	
Yes		13%
No (Skip to D8)		87%

D7A. Which are you a member of: a labor union or a teacher's association? N=184

Labor union	73%
Teachers association	26%

D8. In politics today, do yo sider yourself to be a Demo Republican, Independent of thing else? N=1462	crat, some-	QRC1. Sometimes a reporter lil to call a survey participant for further comment. Would you be wit to be contacted?	ur-	Student Not Working Other Don't Know Refused	6% 7%
Democrat	34%	Yes	52%	,	,
Republican	28%		46%	All respondents to INT2 go to D1	ι.
Independent	28%			QS2. Which statement best de	escribes
Other (specify)	5%	Thank you for your time and coo		your current employment situ	ation
Don't Know	5%	ation. Those are all the question	ns I	(READ CHOICES 1-5).	
Refused	2%	have.		N=898	
10/11004	270	D14. Interviewer: Record Gende	er	I work full-time for only one empl	-
D9. What was the last grade		N=1462			63%
school you have completed?		Male	48%	I work full-time for one employer	
N=1462			52%	part-time for another employer	7%
Grade school or less	1%		0 2 70	I work one part-time job	14%
Some high school	5%			I work two or more part-time jobs	
High school	42%			I am self-employed	13%
Some college (1-3 years)	27%	Work Trends Questionnaire:		Don't know	
College grad (4 years)	15%	Dislocated Workers 2—WORKE	RS	Refused	
Post graduate (beyond 4 years) Refused	10% 1%	January 2004		QS3. How many hours do you in a typical week? Enter 2 dig	
D10 Ana way of Hismania		INT1. Hello, my name is		80 or more hours per week	
D10. Are you of Hispanic o	_	and I'm calling from the	e	Don't know	
		Center for Survey Research and		Refused	
Yes No	7%	Analysis at the University of		Rejuseu	
D11. Are you Black, White, Native American or someth N=1462	ing else?	Connecticut. We're conducting a brief national survey of the American workforce. May I plea speak to the person in your house	ase se-	I'm going to read you a list of economic issues. For each iss I read, please tell me whether	ue that
		hold who is at least 18 years old	and	very concerned, somewhat con	
Black	9%	who has the next birthday?		cerned, not tooconcerned, or	
White	79%	QS1. Are you currently employe	d.	all concerned about this.	
Asian	2%	are you unemployed and looking		01 T	
Native American	1%	work, or are you not employed a	and	Q1. The current unemployment (probe with categories 1-4 as	
Other	7%	not looking for work?		needed) N=1007	
Don't Know	1%	N=1462		,	4.40/
Refused	2%	Employed (Go to QS2)	61%	Very concerned	44%
D12. In what year were yo	u born?	Unemployed looking for work		Somewhat concerned	36%
(Record year) (4 digir		(Go to Q1)	8%	Not too concerned	13%
Don't Know	,	Unemployed and not looking for wor		Not at all concerned	7%
Refused		,	31%	Don't know	
10 juocu		Don't know (Go to D1)		Refused	
D13. For classification purponly, is the total yearly inco	me of all	Refused (Go to D1) INT2 Why are you currently n	not	Q2. Job security for those cur working. N=1007	rently
of the members of your fam	-	working? (ASK AS OPEN END,		Very concerned	51%
living at home \$40,000 or n		BUT PICK ONE RESPONSE	•	Somewhat concerned	33%
		BELOW) N=449		Not too concerned	12%
would it be less than \$40,00		DELIC (1)			
	D13A]	•	56%		
would it be less than \$40,000 Less than \$40,000 [SKIP TO	D13A] 31%	Retired		Not at all concerned	4%
would it be less than \$40,00	D13A] 31% 13B]	Retired Unable to work due to disability	11%	Not at all concerned Don't know	
would it be less than \$40,000 Less than \$40,000 [SKIP TO D	D13A] 31% 13B] 58%	Retired Unable to work due to disability Could not find employment	11% 1%	Not at all concerned	4%
would it be less than \$40,000 Less than \$40,000 [SKIP TO	D13A] 31% 13B] 58%	Retired Unable to work due to disability	11%	Not at all concerned Don't know	4%

Homemaker

9%

Q3. Thinking about the job situation in America today, would you say that now is a good time or a bad time to find a quality job? N=1007

Good	29%
Bad	66%
Don't know	5%
Refused	

I am going to read you a list of indicators that might tell us how well the US economy is doing. For each one, I want you to tell me whether it is extremely important, very important, somewhat important, not very important, or not at all important as something that tells us about the health of the US economy.

Q4. The number of people who are out of work (probe with extremely, very, somewhat, not very, or not at all) N=1007

Extremely important	25%
Very important	51%
Somewhat important	18%
Not very important	4%
Not at all important	1%
Don't Know	1%

Q5. The prices of the things people typically buy. (probe with extremely, very, somewhat, not very, or not at all) N=1007

Extremely important	15%
Very important	51%
Somewhat important	26%
Not very important	7%
Not at all important	1%
Don't Know	1%

Q6. The prices of major industrial stocks (probe with extremely, very, somewhat, not very, or not at all) N=1007

Extremely important	7%
Very important	32%
Somewhat important	39%
Not very important	13%
Not at all important	3%
Don't Know	6%

Q7. The prices of stocks in high-tech companies. (probe with extremely, very, somewhat, not very, or not at all) N=1007

Extremely important	8%
Very important	26%
Somewhat important	41%
Not very important	16%
Not at all important	4%
Don't Know	5%
Not at all important Don't Know	

Q8. The interest rates banks charge for lending money. (probe with extremely, very, somewhat, not very, or not at all) N=1007

Extremely important	18%
Very important	49%
Somewhat important	24%
Not very important	6%
Not at all important	1%
Don't Know	2%

Q9. The impact that a terrorist act could have on consumer confidence and the ability of your company to conduct commerce.

N=1007 Extremely important 23% Very important 47% Somewhat important 17% Not very important 8% Not at all important 3%

3%

Now I am going to ask you some questions about your experiences in the workplace.

Don't Know

Q10. During the last 3 years—that is, 2001 up to the present— were you laid off from a full- or part-time job? N=1007

Yes, full-time job (Go to Q12A)	14%
Yes, part-time job (Go to Q12A)	4%
No (Go to Q10)	83%
Don't Know(Go to Q10)	0%

Q11.Did others in your firm or workplace get laid off in the last 3 years? N=769

Yes (Go to Q11)	31%
No (Go To Q12)	68%
Don't Know (Go to Q12)	1%

Q12. In the period after your coworkers were laid off, did you experience any of the following? (Read 1-5. Accept multiple answers.) N=240

Increased workload	48%
Longer hours/more shifts	33%
Decreased morale	53%
Increased fear of losing own job	45%
Other (please describe)	4%
None of the Above	19%
Don't Know	1%

Q13. Have you or a family member ever been laid off from a full- or part-time job? N=834

Yes, full-time job (Go to Q13)	40%
Yes, part-time job (Go to Q13)	4%
No (Go to Q46)	55%
Don't Know (Go to Q46)	1%

Q14. How often has that happened to you or a family member?

N = 460

Once	44%
Twice	30%
Three times	14%
Four to five times	6%
More than five times	6%
Don't Know	1%

Thinking about the most recent time that you or a family member was laid off from a full-time job:

Q15. How long ago were you or a family member laid off?

N=542

Within the last six months	18%
About a year ago	15%
More than a year ago	12%
More than two years ago	13%
More than three years ago	8%
Over three years ago	33%

Q16. Of the following, which best describes the reason for the job loss? (Read 1-4) N=542		Better transportation infrastructure for getting products to consumers 0% Other 17%		Q25. Did you have employer-sponsored health insurance at the time you were laid off? N=174	
Employer closed down or moved	22%	DK/ref	8%	Yes	46%
A particular department was close		21110)	070	No	54%
down	13%	Q21. Did your company take s		110	3470
Insufficient work at the employer	32%	prior to laying off workers to p	re-	Q26. How far in advance	of your lay
Seasonal job, work completed	8%	vent the layoffs? N=174		off did you receive notice	•
Other reason (please describe)	24%	Yes	22%	employer? N=17	74
Don't Know		No (Go to Q22)	75%	No advance warning	38%
	1%	Don't Know (Go to Q22)	3%	1 week	13%
Refused	1%	000 777	. 1	2 weeks	12%
		Q22. What steps were these? (I	Read	3 weeks	1%
Thinking now of when YOU w	ere	codes 1-6.) N=39		1 month	12%
recently laid off:		Reduced overtime	21%	1 to 2 months	13%
		Reduced standard work hours	44%	2 to 3 months	6%
Q17. To your knowledge, did		Implemented pay cuts or freezes	13%	over three months	4%
company move any of its jobs	to	Offered voluntary early retirement	11%	Don't Know	2%
another country? N=174		Required early retirement of some		Don't Miow	2 /0
Yes (Go to Q17)	16%	workers	2%	Q27. Did your employer	offer you a
No (Go to Q20)	83%	Other (please describe)	31%	severance package or oth	er compen-
Don't know (Go to Q20)	2%	Don't Know	4%	sation? N=17	74
010 T 1:1 () 1:1		000 11	1	Yes (Go to Q27)	21%
Q18. To which country(s) did company move these jobs? [Re		Q23. How many years had you been employed at the job prior to being		No (Go to Q28)	78%
country verbatim. Accept mult		laid off? N=174	ing	Don't Know	1%
responses.] N=27	пріс		00/		
Don't know		Less than six months	9%	Q28. In your opinion, wa	
		Less than one year	13%	erance pay a fair offering mensurate with your year	
Refused		One to two years	29%	to the company? N=17	
Q19. What kind of jobs did yo	ur	Three to five years	25%		
company relocate? (Read code	s 1-6.)	Six to ten years	10%	Yes	50%
N=27		More than ten years	15%	No	49%
Technical/computer	44%	Q24. What was your occupatio	n at	Don't Know	2%
Manufacturing/assembly	37%	the time you were laid off? (O		Refused	
Managerial	0%	END, Code into categories)	'	Q29. I am going to read	vou a list of
Construction	30%	N=174		services that employers s	•
Other (please specify)	7%	Professional	10%	offer laid off workers. Fo	
(France of early)	, , ,	Managerial	11%	please tell me whether th	is service
Q20. What was the primary re		Service	22%	was made available to yo	•
your company relocated these	jobs?	Manufacturing	10%	1-6.) (Ask as separate qu	•
N=27		Processing	2%	N=17	74
Able to offer lower compensation (wages	Technical		Continuing wages or salary	for a period
and benefits) to workers	73%		10%	of time	14%
To take advantage of tax incentive		Clerical and sales	11%	Career counseling	11%
other types of government incentiv		Agriculture	1%	Job placement assistance	17%
Take advantage of fewer environm		Health care	2%	Extended health benefits	27%
regulations	4%	Other	21%	Job or skill training	9%
Utilize a workforce that is not	40/			Other	11%
unionized	4%			NONE	45%
Better transportation infrastructur				Don't Know	3%
getting inputs for the products tha firm makes	t their 4%			Refused	2%
jum mukes	4 70			,	

the government? N=124 responses) N=1007 responses N=1007 response N=1007 respon	Q30. What services do you the employer should offer laid offer	work-	Q35. After being laid-off, di collect unemployment benefits		Q41. How long have you been work? N=115	out of
About a year 18		ultiple	the government? N=124		Less than six months	54%
Office 54% Career counseling 41% Career counseling 41% Career counseling 41% Obb placement assistance 59% Extended beath benefits 69% Accept multiple responses.) More than three years 2% More than three years 2% Career counseling 60% N=124 N=1	responses) N=1007		Yes	49%	About a year	18%
Career counseling 41%		-	No	51%	About two years	11%
Job placement assistance Symbol School or college placement office School or college placement office Symbol S	,		O26 After being leid off how	a: a	About three years	2%
Job placement assistance Extended beauble benefits Job or skill training 48% Other	•				More than three years	13%
Accept multiple responses.] Dob or skill training 48% N=124	• •				· · · · · · · · · · · · · · · · · · ·	2%
Other On't Know 2% Newspaper 2%	,				Refused	1%
Comparison Com	•		N=124		,	
Newspaper 23% September Newspaper 23% Internet 10% Yes (Go to Q42) 27% No (Go to Q43) 69% No (Go to Q43) 69% No (Go to Q43) 69% No (Go to Q43) 3% Refused (Go to Q43) 3% R			Friends	33%	•	
	Don't Know	2%	Newspaper	23%		irom
responsibility to assist workers they have laid off in finding another job? N=1007 Yes 61% No 33% Don't Know 33% Don't Know 4% Q32. Since being laid off, have you found a new full- or part-time job? N=130 Full-time job (Go to Q32) 71% No (Go to Q32) 24% No (Go to Q32) 24% No (Go to Q33) 24% No (Go to Q33) 24% No (Go to Q32) 57% No (Go to Q32) 71% No (Go to Q32) 74% No (Go to Q33) 24% No (Go to Q33) 24% No (Go to Q33) 24% No (Go to Q33) 34% No (Go to Q34) 1% Assistance looking for a job, what other services would you have found a New Job Questions for Laid-off Workers Who Have Found a New Job Q33. Does your new job pay the same amount, more, or less than the job you had before you were laid off? N=124 More 37% Same 14% Assistance looking for work 2 six months to me year 2 so (D34) Q34. After being laid-off, how long did you remain out of work? N=124 Less than six months 67% Six months to me year 2 23% One to two years 8% Two to three years 0% Don't Know Questions for Laid-Off Workers Who Port from years 2 six months to me year 2 23% Don't Know Questions for Laid-Off Workers Who Have Found a New Job Q34. After being laid-off, how long did you remain out of work? N=124 Less than six months 67% Two to three years 0% Don't Know Questions for Laid-Off Workers Who Have Found a New Job Questions for Laid-Off Workers Who Have Found a New Job Assistance in relocating to a community where jobs are more plentiful 29% Other 10% Questions for Laid-Off Workers Who Have Not Found a New Job Assistance in relocating to a community where jobs are more plentiful 29% Other 10% Assistance in relocating to a community where jobs are more plentiful 29% Assistance in relocating to a community where jobs are more plentiful 29% Assistance in relocating to a community where jobs are more plentiful 29% Assistance in relocating to a community where jobs are more plentiful 10% Assistance in relocating to a community where jobs are more plentiful 29% Assistance in relocating to a community wher	O31. Do you think employers	have a	Internet	16%	•	070/
Name laid off in finding another job's N=1007 Name lower laid office. 3% Name lower lower laid office. 3% Name lower lower laid office. 3% Name lower laid office. 3% Name lower lower lower lower lower laid office. 3% Name lower lower lower laid office. 3% Name lower			School or college placement office	0%	• •	
Ne 1007 Former employer 8% Refused (Go to Q43) 1%	- •	-	"	3%		
Ves 61% No 35% No 35% Other 33% Refused (Go to Q43) In the No A 35% Other 33% Refused (Go to Q43) In the No A 35% Other 4 % Q37. When you were unemployed, did you enroll in any education or training courses? N=124 Yes 26% No (Go to Q32) 71% Part-time job (Go to Q32) 75% No (Go to Q40) 5% No (Go to Q	N=1007		* * '/'		, ,	
No 232. Since being laid off, have you found a new full- or part-time job? N=130	Yes	61%			Refused (Go to Q43)	1%
Q37. When you were unemployed, did you erroll in any education or training courses? N=124 Yes 26% No (Go to Q32) 71% Part-time job (Go to Q32) 24% No (Go to Q40) 5% Q38. Was the education or training course helpful to you in getting another job? N=32 Yes 43% No (Go to Q40) 5% Questions for Laid-off Workers Who Have Found a New Job Q33. Does your new job pay the same amount, more, or less than the job you had before you were laid off? N=124 More 37% Same 14% Less 50% Part-time job (Go to Q32) 24% No (Go to Q40) 5% Same 14% Less 50% Cuestions for Laid-off (Horkers Who Have Found a New Job Q34. After being laid-off, how long did you remain out of work? N=124 Q35. Does your new job pay the same amount, more, or less than the job you had before you were laid off? N=124 More 37% Same 14% Less 50% Cuestions for Laid-off, how long did you remain out of work? N=124 Q34. After being laid-off, how long did you remain out of work? N=124 Cuestions for Laid-off (How long did you remain out of work? N=124 Cuestions for Lough Refused Q35. Does your new job pay the same amount, more, or less than the job you had before you were laid off? N=124 More 37% Assistance looking for work 46% Same 14% Longer time period for unemployment benefits Education or training courses for a new when you were looking for a job, what other services would you have found useful in your search? (Read 1-5, Accept multiple answers). Q35. After being laid-off, how long did you remain out of work? N=124 Cuestions for Laid-off Workers Who Phon't Know Questions for Laid Off Workers Who Have Not Found a New Job Questions for Laid Off Workers Who Have Not Found a New Job Other please describe? Assistance looking for a community where jobs are more plentiful 29% Assistance in relocating to a community where jobs are more plentiful 29% Assistance in relocating to a community where jobs are more plentiful 29% Assistance in relocating to a community where jobs are more plentiful 29% Assistance in relocating to a community where jobs are more	No	35%		3370	O43. Are you currently still co	llect-
did you enroll in any education or training courses? N=124 Yes 41% Yes 59% Yes 26% No 60 to Q32 24% Course helpful to you in getting another job? (Ask part-time job (Go to Q32) 24% Course helpful to you in getting another job? N=32 No No No No No No No N	Don't Know					
Full-time job (Go to Q32) 71% Part-time job (Go to Q32) 24% Ouestions for Laid-off Workers Who Have Found a New Job Q33. Does your new job pay the same amount, more, or less than the job you had before you were laid off? N=124 More 37% Same 14% Less 58 Q34. After being laid-off, how long did you remain out of work? N=124 C34. After being laid-off, how long did you remain out of work? N=124 Less than is months 67% One to two years 8% Cone to two year 8% Cone to two year 8% Cone to two year 8% Cone to Questions for Laid Off W				n or		41%
N=130 No (Go to Q38) Full-time job (Go to Q32) Part-time job (Go to Q32) No (Go to Q40) Sow No (Go to Q32) Yes A348 No (Go to Q40) No (Go to Q32) Yes A348 No (Go to Q40) No (Go to Q32) Yes A348 No (Go to Q40) No (Go to Q32) Yes A348 No (Go to Q40) No (Go to Q32) Yes A348 No (Go to Q40) No (Go to Q32) Yes A348 None A348 None A348 None A388 No			training courses? N=124			
Full-time job (Go to Q32) 71% Part-time job (Go to Q32) 24% No (Go to Q40) 5% Qas. Was the education or training course helpful to you in getting another job? (N=32) Yes 43% No 57% No 70% No 70% Priend(s) 28% No 70% N	_	job?		26%	140	3370
Part-time job (Go to Q32) 24% No (Go to Q40) 5% Saw sthe education or training course helpful to you in getting another job? N=32 N=115 Yes 43% No 57% Friend(s) 28% None Friend(s) 28% None Friend(s) 28% None Source amount, more, or less than the job you had before you were laid off? N=124 More 37% Assistance looking for work Same 14% Longer time period for unemployment benefits 5% lill 5% Six months to one year 23% Nenetics would you have for the two years 8% Two to three years One to two years 8% Don't Know Poll of the following for Laid Off Workers Who Have Not Found a New Job Q38. Was the education or training course helpful to you in getting another job? N=32 N=115 N=124 None 43% None Friend(s) 28% Newspaper 43% Newspaper 11% school or college placement office 11% school or college placement office 11% unemployment office 23% Other (please describe) 28% Education or training courses for a new skill 53% After you were laid off and when you were looking for a job, what other services would you have found useful in your search? (Read 1-5. Accept multiple answers.) N=124 Assistance in relocating to a community where jobs are more plentiful 29% Assistance in relocating to a community where jobs are more plentiful 29% Assistance looking for work 1-5. Accept multiple answers.) N=115 Assistance looking for unemployment benefits 13% Assistance looking for unemployment benefits 13% Assistance in relocating to a community where jobs are more plentiful 16% Assistance in relocating to a community where jobs are more plentiful 16% Assistance in relocating to a community where jobs are more plentiful 16% Assistance in relocating to a community where jobs are more plentiful 16% Assistance in relocating to a community where jobs are more plentiful 16% Assistance in relocating to a community where jobs are more plentiful 16% Assistance in relocating to a community where jobs are more plentiful 16% Assistance in relocating to a community where jobs are more plentiful 16% Assistance in relocating to a community where			No (Go to Q38)	74%		
course helpful to you in getting another job? N=32 Yes 43% None 6% None 57% Friend(s) 28% None 43% None 43% None 6% Priend(s) 28% None 43% None 43% None 6% Priend(s) 28% None 43% None 6% Priend(s) 28% None 6% Priend(s) 28% None 43% None 43% None 6% None 57% Priend(s) 28% None 6% None 11% Note the tage in the total off and when you were looking for a job, what other services would you have found useful in your search? (Read 1-5. Accept multiple answers.) N=115 N=124 N	, , , , , , , , , , , , , , , , , , , ,		O38 Was the education or tra	inina		•
Another job? N=32 Yes 43% None 6% Friend(s) 28% None 6% Friend(s) 28% Friend(s) 28% Neustron 115 Newspaper 43% Newspaper 43% Newspaper 14% Newspaper 11% Newspaper 11% Newspaper 23% Neither poby unand before you were laid off? N=124 More 37% Same 14% Less 50% Q34. After being laid-off, how long did you remain out of work? N=124 N=124 Less than six months to one year 23% Neither poby and the services would you have found useful in your search? (Read 1-5. Accept multiple answers.) N=124 Less than six months to one year 23% None 6% None 6% Friend(s) Newspaper 43% Newspaper 11% Newspaper 11% Newspaper 23% Newspaper 11% Newsp	, , ,				_	
Ves	No (Go to Q40)	5%				
Questions for Laid-off Workers Who Have Found a New Job Ware Found a New Job Q39. After you were laid off and when you were looking for a job, what other services would you have found useful in your search? (Read 1-5. Accept multiple answers.) N=124 More 37% Same 14% Longer time period for unemployment Less 50% Cassistance looking for work Longer time period for unemployment benefits 28% Assistance looking for work skill 53% Assistance in relocating to a community where jobs are more plentiful 29% Less than six months 50% Cone to two years N=124 Don't Know 20% Questions for Laid Off Workers Don't Know Questions for Laid Off Workers Have Not Found a New Job Newspaper 1nternet 21% Newspaper hows school or college placement office unemployment office unemployment office what other elaid off and when you were looking for a job, what other services would you have found useful in your search? (Read 1-5. Accept multiple answers.) Education or training courses for a new skill 53% Assistance in relocating to a community where jobs are more plentiful 29% Longer time period for unemployment found useful in your search? (Read 1-5. Accept multiple answers.) N=115 Assistance looking for work Assistance looking for a job, what other services would you have found useful in your search? (Read 1-5. Accept multiple answers.) N=124 Cother (please describe) Q45. After you were laid off and when you were looking for a job, when you were looking for a job. when you remain ou			Yes	43%		<i>C</i> 0/
Questions for Laid-off Workers Who Have Found a New Job Gas Does your new job pay the same amount, more, or less than the job you had before you were laid off? N=124 More 37% Same 14% Longer time period for unemployment Less 50% benefits Education or training courses for a new skill Gas are months N=124 Less than six months N=124 Less than six months 67% One to two years Pon't Know Don't Know 2% Q39. After you were laid off and when you were looking for a job, what other services would you have found useful in your search? (Read 1-5. Accept multiple answers.) N=124 Assistance looking for work Longer time period for unemployment benefits Education or training courses for a new skill Other 10% Assistance in relocating to a community where jobs are more plentiful Other 10% Assistance looking for work Assistance in relocating to a community where jobs are more plentiful Other 10% Assistance looking for work Assistance in relocating to a community where jobs are more plentiful Other 10% Assistance looking for work 1-5. Accept multiple answers.) When you were looking for a job, unemployment office 11% 12% Other (please describe) Other (please describe) 24% When you were looking for a job, unemployment office 1-5. Accept multiple answers.) N=124 Assistance in relocating to a community where jobs are more plooking for a job, when you were looking for a job, what other services would you have found useful in your search? (Read 1-5. Accept multiple answers.) N=124 Assistance looking for work Assistance looking for work of the provided in th						
when you were looking for a job, what other services would you have same amount, more, or less than the job you had before you were laid off? N=124 More 37% Assistance looking for work 1-5. Accept multiple answers.) N=124 More 37% Assistance looking for work 46% Same 14% Longer time period for unemployment benefits 53% challenged benefits 53% what other services would you have found useful in your search? (Read 1-5. Accept multiple answers.) N=124 Less 50% Education or training courses for a new skill 53% what other services would you have found useful in your search? (Read 1-5. Accept multiple answers.) N=124 Less than six months 67% Other 10% Assistance looking for work 20% in relocating to a community where jobs are more plentiful 29% have found useful in your search? (Read 1-5. Accept multiple answers.) N=115 Less than six months 67% Other 10% Assistance looking for work 31% one year 23% Don't Know 6% Chonger time period for unemployment benefits 13% Education or training courses for a new skill 25% assistance in relocating to a community where jobs are more plentiful 29% assistance in relocating to a community where years 8% Refused 2% Education or training courses for a new skill 25% assistance in relocating to a community where jobs are more plentiful 25% Assistance in relocating to a community where jobs are more plentiful 16% Other 26% Don't Know 15%	Questions for Laid-off Worke	rs Who	110	0 / /0	` '	
What other services would you have found useful in your search? (Read 1-5. Accept multiple answers.) N=124 More 37% Assistance looking for work 46% Same 14% Longer time period for unemployment benefits 28% Q34. After being laid-off, how long did you remain out of work? N=124 Less bhan six months 67% other eyears 0ne to two years 8% Two to three years 0ne't Know 10n't Know 22% Don't Know 24% Questions for Laid Off Workers Who Have Not Found a New Job what other services would you have found useful in your search? (Read 1-5. Accept multiple answers.) N=124 what other services would you have found useful in your search? (Read 1-5. Accept multiple answers.) N=124 Longer time period for unemployment benefits 28% Education or training courses for a new skill 53% downwat other services would you have found useful in your search? (Read 1-5. Accept multiple answers.) N=124 Assistance in relocating to a community where jobs are more plentiful 29% Other 10% Assistance looking for work 31% Education or training courses for a new skill 25% Assistance in relocating to a community where jobs are more plentiful 16% Questions for Laid Off Workers Who Have Not Found a New Job School or college placement office 23% my former employer 7% Other (please describe) Q45. After you were laid off and when you were looking for a job, what other services would you have found useful in your search? (Read 1-5. Accept multiple answers.) N=115 Assistance looking for work 31% Education or training courses for a new skill 25% Assistance in relocating to a community where jobs are more plentiful 16% Other 26% Don't Know 15%	Have Found a New Job					
found useful in your search? (Read 1-5. Accept multiple answers.) N=124 More 37% Same 14% Less 50% Q34. After being laid-off, how long did you remain out of work? N=124 Less than six months N=124 Less than six months One to two years Don't Know Don't Know Questions for Laid Off Workers N=10 found useful in your search? (Read 1-5. Accept multiple answers.) N=124 found useful in your search? (Read 1-5. Accept multiple answers.) N=124 Longer time period for unemployment benefits 28% Education or training courses for a new skill 53% Cheeve the period for unemployment benefits 28% Education or training courses for a new skill 29% Other 10% Other 10% Assistance in relocating to a community where jobs are more plentiful 29% Other 10% Assistance looking for work 31% Longer time period for unemployment benefits 13% Education or training courses for a new skill 25% Education or training courses for a new skill 25% Cone to two years 8% Fefused 2% [Go to Q50] Assistance in relocating to a community where jobs are more plentiful 16% Questions for Laid Off Workers Who Have Not Found a New Job Don't Know 15%	000 D	d				
1-5. Accept multiple answers. N=124						
N=124 More 37% Assistance looking for work 46% Same 14% Longer time period for unemployment benefits 28% 28% Q34. After being laid-off, how long did you remain out of work? N=124 Less than six months 57% Other (please describe) Q45. After you were laid off and when you were looking for a job, what other services would you have found useful in your search? (Read 1-5. Accept multiple answers.) N=115 Less than six months 67% Other Other 10% Assistance looking for work 31% Six months to one year One to two years 8% Refused Don't Know One to two years Two to three years Don't Know 2% [Go to Q50] Questions for Laid Off Workers Who Have Not Found a New Job When you were laid off and when you were looking for a job, what other services would you have found useful in your search? (Read 1-5. Accept multiple answers.) N=115 Assistance looking for work 31% Longer time period for unemployment benefits 13% Education or training courses for a new skill 25% Assistance in relocating to a community where jobs are more plentiful 16% Other 26% Don't Know 15%					//	
More 37% Assistance looking for work 46% Same 14% Longer time period for unemployment Less 50% benefits 28% when you were laid off and when you were looking for a job, what other services would you have found useful in your search? (Read 1-5. Accept multiple answers.) N=124 Less than six months 67% Other 10% Assistance looking for work 31% six months to one year 23% Don't Know 6% Institute of these years 0% Don't Know 2% [Go to Q50] Don't Know 2% [Go to Q50] Questions for Laid Off Workers Who Have Not Found a New Job Don't Know 15%		iaia oii.				
Less 50% 50% Education or training courses for a new skill 29% N=115 Less than six months 67% Other 10% ix months to one year 23% Don't Know 00% Two to three years 00% Don't Know 20% Don't Know 10% Cuestions for Laid Off Workers Who Have Not Found a New Job when you were laid off and when you were looking for a job, what other services would you have found useful in your search? (Read 1-5. Accept multiple answers.) N=115 Assistance in relocating to a community where jobs are more plentiful 29% Assistance looking for work 31% Education or training courses for a new skill 25% Assistance in relocating to a community where jobs are more plentiful 16% Other 26% Have Not Found a New Job 15%		37%		160/	Other (please describe)	28%
Less 50% benefits 28% when you were looking for a job, what other services would you have found useful in your search? (Read 1-5. Accept multiple answers.) N=124 Less than six months 67% Other 10% Assistance looking for work 31% six months to one year 23% Don't Know 6% Don't Know 2% Don't Know 2% [Go to Q50] [Go to Q50] Don't Know Do			• ,		O45 After you were laid off a	nd
Education or training courses for a new skill 53% Less than six months 67% Six months to one year 23% One to two years 8% Two to three years 0% Don't Know 2% Don't Know 2% [Go to Q50] Education or training courses for a new skill 53% Education or training courses for a new skill 53% Education or training courses for a new found useful in your search? (Read 1-5. Accept multiple answers.) N=115 N=115 Assistance looking for work 31% Longer time period for unemployment benefits 13% Education or training courses for a new skill 25% Education or training courses for a new skill 25% Conduction or training courses for a new skill 25% Education or training courses for a new skill 25% Education or training courses for a new skill 25% Education or training courses for a new skill 25% Assistance in relocating to a community where jobs are more plentiful 16% Questions for Laid Off Workers Who Have Not Found a New Job Don't Know 15%			, , , ,			
Assistance in relocating to a community where jobs are more plentiful 29%	Less	30%	•			
Assistance in relocating to a community where jobs are more plentiful 29% Less than six months 67% Other 10% Assistance looking for work 31% six months to one year 23% Don't Know 6% Longer time period for unemployment benefits 13% Two to three years 0% Don't Know 2% [Go to Q50] Assistance in relocating to a community where jobs are more plentiful 16% Questions for Laid Off Workers Who Have Not Found a New Job 15% 15%	Q34. After being laid-off, how	v long	,		found useful in your search? (I	Read
Less than six months six months to one year One to two years Don't Know Close to Under three years Don't Know Close to Under three years Don't Know Close to Under three years Close to Under three period for unemployment benefits Close						
Less than six months 67% Other 10% Assistance looking for work 31% Six months to one year 23% Don't Know 6% Longer time period for unemployment benefits 13% Education or training courses for a new skill 25% Don't Know [Go to Q50] Questions for Laid Off Workers Who Have Not Found a New Job Assistance in relocating to a community where jobs are more plentiful 16% Don't Know 15%	N=124		_		N=115	
Six months to one year 23% Don't Know 6% Longer time period for unemployment benefits 13% Two to three years 0% 2% Education or training courses for a new skill 25% [Go to Q50] Assistance in relocating to a community where jobs are more plentiful 16% Questions for Laid Off Workers Who Have Not Found a New Job Questions for Laid Off Workers Who Don't Know 15%	Less than six months	67%	· - ·	10%	Assistance looking for work	31%
One to two years Two to three years Don't Know 2% Refused 2% Education or training courses for a new skill 25% Assistance in relocating to a community where jobs are more plentiful Questions for Laid Off Workers Who Have Not Found a New Job Don't Know 13% Education or training courses for a new skill 25% Other 26% Don't Know 15%	six months to one year	23%			Longer time period for unemploym	ent
Two to three years Don't Know 2% [Go to Q50] Questions for Laid Off Workers Who Have Not Found a New Job Education or training courses for a new skill 25% Assistance in relocating to a community where jobs are more plentiful 16% Other 26% Don't Know 15%	One to two years	8%			•	
Don't Know 2% [Go to Q50] Assistance in relocating to a community where jobs are more plentiful 16% Questions for Laid Off Workers Who Have Not Found a New Job Don't Know 15%	Two to three years	0%		_,0	Education or training courses for a	
[Go to Q50] Assistance in relocating to a community where jobs are more plentiful Questions for Laid Off Workers Who Have Not Found a New Job Assistance in relocating to a community where jobs are more plentiful 16% Other 26% Don't Know 15%	•	2%				
Questions for Laid Off Workers Who Have Not Found a New JobOther Don't Know26% 15%			[Go to Q50]			
Have Not Found a New Job Don't Know 15%					where jobs are more plentiful	16%
2 Don't Mow 1370			0 0			
Refused 1%			_	rs Who		
			_	rs Who	Don't Know	15%

Questions for Employed Workers

Q46. Do you anticipate layoffs in your company in the next twelve months? N=780

Yes	21%
No	76%
Don't Know	3%

Q47. Do you think there are steps you can take to reduce the likelihood that you will be laid off in the next three to five years?

N = 780

Yes (Go to Q30)	43%
No (Go to Q31)	54%
Don't Know (Go to Q31)	4%

Q48. What steps are these? (Ask open-ended and code into categories. Accept multiple responses)

N = 333

Get additional training or education	n in
my current field	34%
Get training or education in a new	
field	20%
Go back to college for a degree	14%
Move to a location where jobs are n	iore
plentiful in my field	9%
Other	45%
Don't Know	5%
Refused	1%

Questions for All Workers

Q49. When people are laid off from work, who should be mainly responsible for helping them. Is it government, employers or workers themselves? N=1009

Government	16%
Employer	19%
Workers	40%
None (Vol.)	0%
All three equally (Vol.)	9%
Combination	15%
Don't Know	1%

Q50. Which of the following policies should be a priority for the government in encouraging people to obtain additional job training? Should the priority be providing financial incentives to... (Read 1-3).

N=1009

employers who train workers	19%
people who need job training	17%
education and training organization	tions
who offer the job training	36%
Combination (VOL)	22%
Other(SPECIFY) (VOL)	3%
Don't Know	3%
Refused	1%

Q51. When a person is laid off from his or her job, what is the most important service that the government can provide to help people? (Ask open-ended, code into categories.)

N=1009

Unemployment insurance benefits	38%
Job placement services	31%
Job training	29%
Assistance with relocation to an are	га
with more jobs	12%
Extend health insurance	31%
Increase the Earned Income Tax	
Credit	10%
Other	16%
Don't Know	5%

For the following questions, please tell me whether you strongly agree, somewhat agree, somewhat disagree, or strongly disagree.

Q52. Government should assist laid off workers to pay for education and training for new jobs and careers
N=1009

Strongly agree 36%
Somewhat agree 40%
Somewhat disagree 13%
Strongly disagree 9%
Don't Know 1%

Q53. Government should assist laid off workers to maintain their heath insurance. N=1009

Strongly agree	57%
Somewhat agree	28%
Somewhat disagree	9%
Strongly disagree	4%
Don't Know	1%

Q54. The government should take steps to prevent jobs from being moved to other countries

N=1009

Strongly agree	72%
Somewhat agree	15%
Somewhat disagree	6%
Strongly disagree	6%
Don't Know	1%

55. Overall, how would you rate the job that President Bush is doing handling issues related to jobs?

N=1009

Excellent	7%
Good	27%
Fair	31%
Poor	32%
Don't Know	3%

Q56. Overall, who do you think is doing a better job in Congress handling issues related to jobs?

N=1007

Democrats	19%
Republicans	15%
Neither	54%
Don't know	13%
Refused	1%

Now, I just have a few questions for classification purposes.

D1. I am going to read you a list of occupations, please tell me the one that most closely corresponds to the work you most recently did or currently perform for your primary employer. (Read choices 1-11)

N=1007

Professional	18%	D6. Do you have any ch		D12. In what year were yo (Record year) (4 digits)	
Managerial	10%		the age of 18 who live at home?)
Service	16%	N=1	462	Don't Know	
Manufacturing	7%	Yes	37%	Refused	
Processing	1%	No	62%	,	
Technical	9%			D13. For classification purpos	
Clerical and sales	13%	D7. Are you a member		only, is the total yearly incom	
Health Care	8%	union or teacher's associ		of the members of your family living at home \$40,000 or mo	
Agriculture	4%			would it be less than \$40,000	
Other		Yes	13%		
	12%	No (Skip to D8)	87%	Less than \$40,000 [SKIP TO D1	13A] 31%
Don't Know	1%	D7A. Which are you a n	nember of a	\$40,000 an mana [SVID TO D12	
[Ask of those employed]		labor union or a teacher		\$40,000 or more [SKIP TO D13	ъъј 58%
		association? N=1		Don't know [SKIP TO QRC1]	5%
D2. Which best describes		Labor union	73%	Refused [SKIP TO QRC1]	8%
rent primary employer? Is	it	Teachers association	26%	nejuseu [Siul 10 ghe1]	0 70
a(Read choices 1-5)		reachers association	2070	QRC1. Sometimes a reporter	likes to
Private, for profit business		D8. In politics today, do	you con-	call a survey participant for fu	
The government		sider yourself to be a De		comment. Would you be willi	ing to
A non-profit organization		Republican, Independen		be contacted?	
Myself-I am self employed		thing else? N=1	462	Yes	52%
I am unemployed		Democrat	34%	No	46%
Don't Know		Republican	28%		
Refused		Independent	28%		
10)iiseu		Other (specify)	5%	Thank you for your time and	cooner.
D3. Including all full and		Don't Know	5%	ation. Those are all the quest	
jobs, how many years in to	tal have	Refused	2%	have.	
you been working?					
(Enter 2 digits)		D9. What was the last g		D14. Interviewer: Record Gen	nder
Don't Know		school you have complet		N=1462	
Refused		N=1	462	Male	48%
D4. [Ask of those employed	an an	Grade school or less	1%	Female	52%
How many people does the		Some high school	5%		
tion or company where you	_	High school	42%		
employ? (Read choices)		Some college (1-3 years)	27%		
N=893		College grad (4 years)	15%		
Less than 25 people	21%	Post graduate (beyond 4 ye	ears) 10%		
25-99 people	15%	Refused	1%		
100-249 people	12%				
250 or more people	46%	D10. Are you of Hispan			
Don't Know	5%	N=1	.443		
		Yes	7%		
Refused	1%	No	93%		
D5. What is your marital s	tatus?	D11. Are you Black,	White		
N=146	2	Asian, Native American			
Married	60%		462		
Single	24%	Black	9%		
Divorced	7%	White	79%		
		** 13116	13/0		
Widowed	6%	Asian	20/		
	6% 1%	Asian	2%		
Living with domestic partner	6% 1% 1%	Native American	1%		
	1%	Native American Other	1% 7%		
Living with domestic partner	1%	Native American	1%		

APPENDIX C: Comparison of Work Trends to the Current Population Survey Dislocated Worker Supplement

The results of the Work Trends survey roughly parallel those found in the most recently released version of the Current Population Survey (CPS) Displaced Worker supplement. For example, Work Trends and the Dislocated Worker Supplement match up fairly closely on the demographic information collected:

- Educational attainment
- Household Income
- Race and ethnicity
- Marital Status
- Type of employer (private vs. public)

The two surveys yield similar outcomes for:

- The number of people working and the intensity, i.e., full-time vs. part-time, of their jobs
- The proportion of people laid off from their job in the last three years, as well as the reason for and timing of the layoff
- The employment status of people following layoff, including their rate of return to work, the duration of their layoff prior to finding a new job, and the wages of their new jobs compared to their old jobs
- The receipt of unemployment insurance

This is quite remarkable given that the CPS coverage is for layoffs that occurred between 1999 to 2001 and the Work Trends covers 2001 to 2003.

Detailed comparisons are available upon request.



John J. Heldrich Center for Workforce Development Edward J. Bloustein School of Planning and Public Policy Rutgers, The State University of New Jersey 33 Livingston Avenue, Fifth Floor New Brunswick, NJ 08901 732/932-4100, ext. 717 www.heldrich.rutgers.edu



University of Connecticut 341 Mansfield Road, Room 400 Storrs, CT 06269-1164 860/486-2579

The Work Trends series: download reports and releases at www.heldrich.rutgers.edu